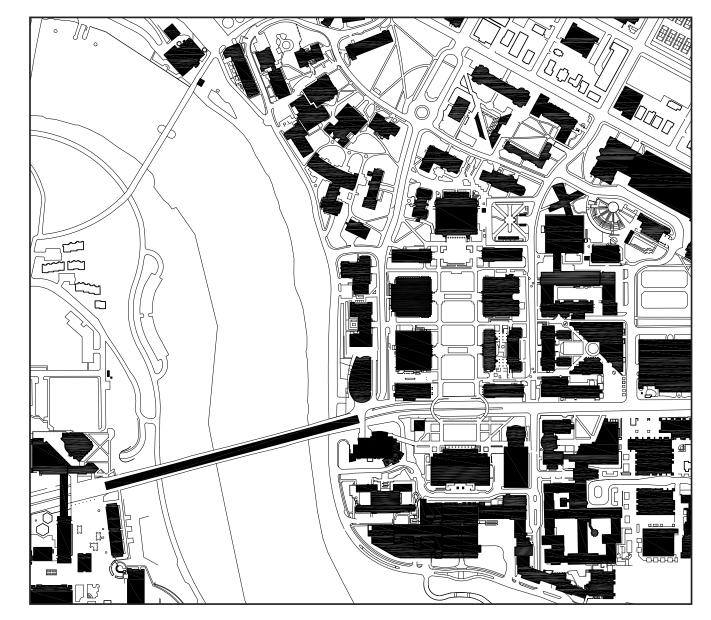


UNIVERSITY OF COLORADO Boulder, Colorado (Founded 1876)

Boulder, Colorado (*Founded 1876*)
Undergraduate – 25,759 Graduate – 4,900 Total Student Population – 30,659
Faculty – 3,594 Staff – 3,223 Total Campus Population – 37,476
On-Campus Housing: Undergrad – 6,954 Graduate/Married – 851 Faculty – 0
Buildings – 10,437,951 gsf Land – 1,034 acres Parking – 10,100 spaces
ACUPCC Signed – 2007



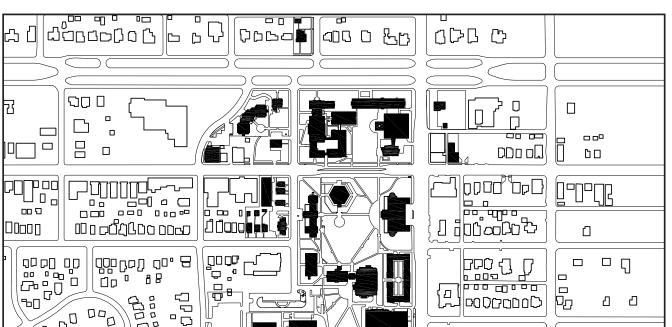


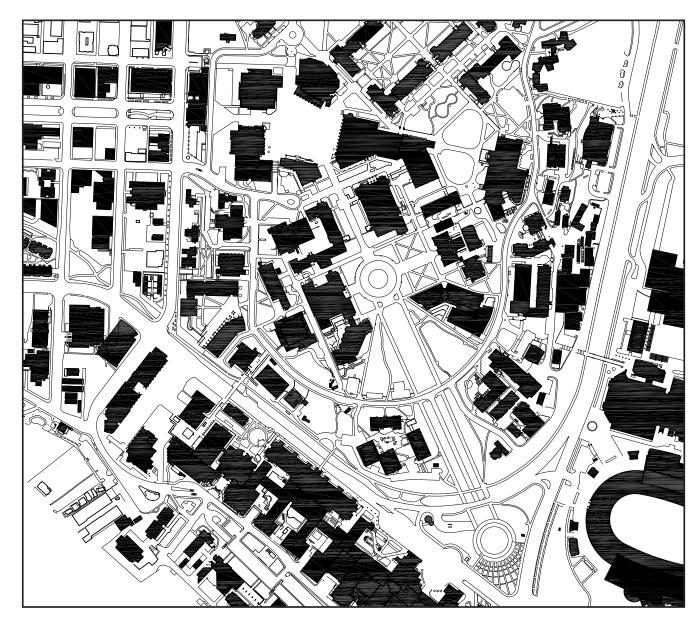
2010 COMPARING CAMPUSES GREEN EDITION

Our 2010 poster represents a cross section of institutions that have demonstrated leadership and commitment to sustainable planning, design, construction, maintenance, and operations. In an effort to highlight sustainability, we have documented the year each institution signed the American College and University Presidents' Climate Commitment (ACUPCC). Visit our website at *www.asg-architects.com* to compare our collection of one hundred ninety-two campuses side-by-side and to learn more about the history and purpose of the poster.



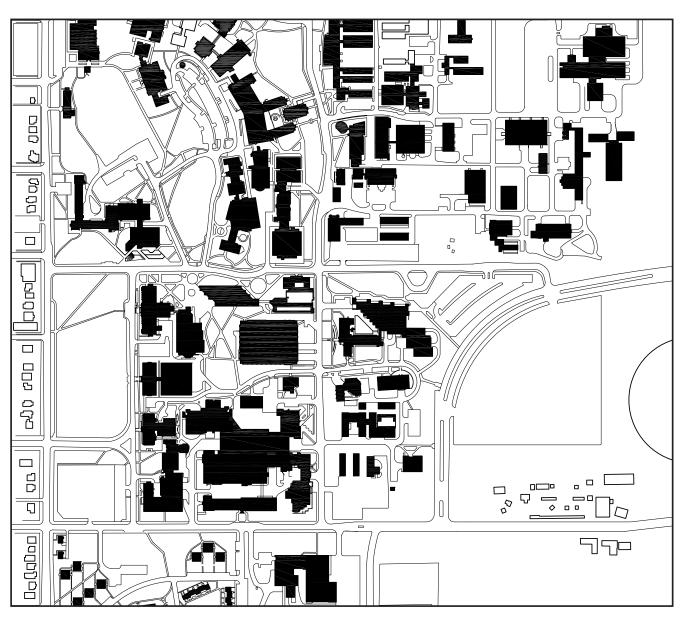






UNIVERSITY OF WASHINGTON

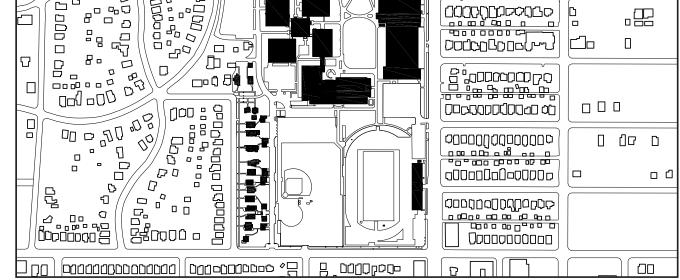
Seattle, Washington (*Founded 1861*) Undergraduate — *32,117* Graduate — *11,888* Total Student Population — *44,005* Faculty — *8,616* Staff — *21,188* Total Campus Population — *73,809* On-Campus Housing: Undergrad — *26,603* Graduate/Married — *6,617* Faculty — *0* Buildings — *20,957,998 gsf* Land — *643 acres* Parking — *12,200 spaces* ACUPCC Signed — *2007*



UNIVERSITY OF MINNESOTA EAST BANK

Minneapolis, Minnesota & St. Paul, Minnesota (*Founded 1851*) * Undergraduate – 29,978 Graduate – 14,148 Total Student Population – 51,716 Faculty – 3,421 Staff – 13,527 Total Campus Population – 68,664 On-Campus Housing: Undergrad – 6,300 Graduate/Married – 1,236 Faculty – 0 Buildings – 21,240,000 gsf Land – 1,233 acres Parking – 10,350 spaces ACUPCC Signed – 2008

*Represents combination of St. Paul and East Bank campuses.



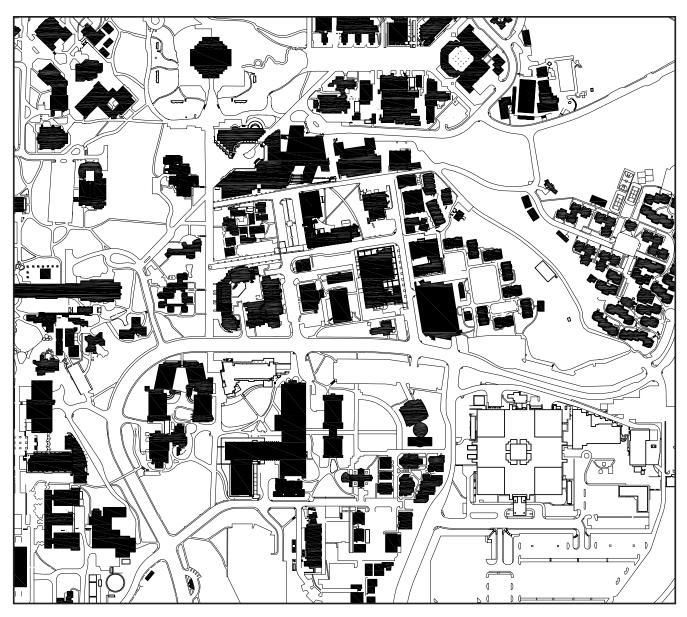
MACALESTER COLLEGE

Saint Paul, Minnesota (*Founded 1874*) Undergraduate — 1,996 Graduate — 0 Total Student Population — 1,996 Faculty — 236 Staff — 400 Total Campus Population — 2,632 On-Campus Housing: Undergrad — 1,296 Graduate/Married — 0 Faculty — 0 Buildings — 1,355,016 gsf Land — 53 acres Parking — 641 spaces ACUPCC Signed — 2007

UNIVERSITY OF MINNESOTA ST. PAUL

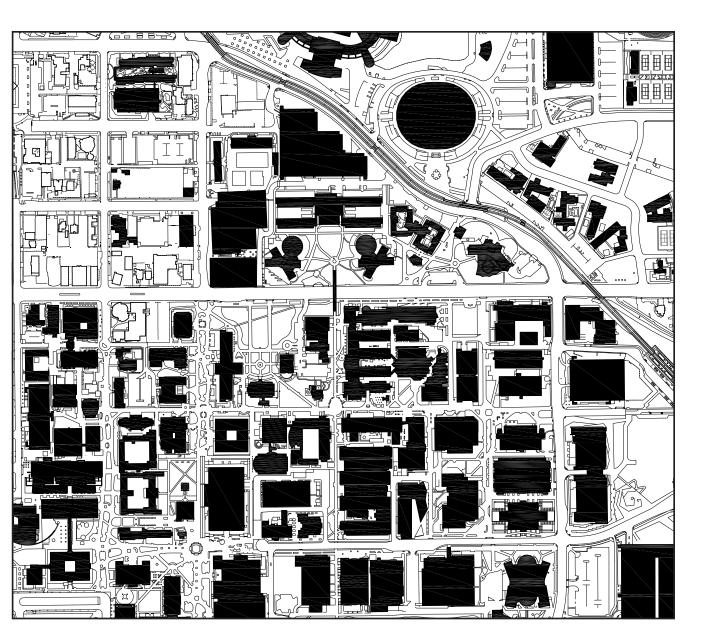
Minneapolis, Minnesota & St. Paul, Minnesota (*Founded 1851*) * Undergraduate – 29,978 Graduate – 14,148 Total Student Population – 51,716 Faculty – 3,421 Staff – 13,527 Total Campus Population – 68,664 On-Campus Housing: Undergrad – 6,300 Graduate/Married – 1,236 Faculty – 0 Buildings – 21,240,000 gsf Land – 1,233 acres Parking – 10,350 spaces ACUPCC Signed – 2008

*Represents combination of St. Paul and East Bank campuses.



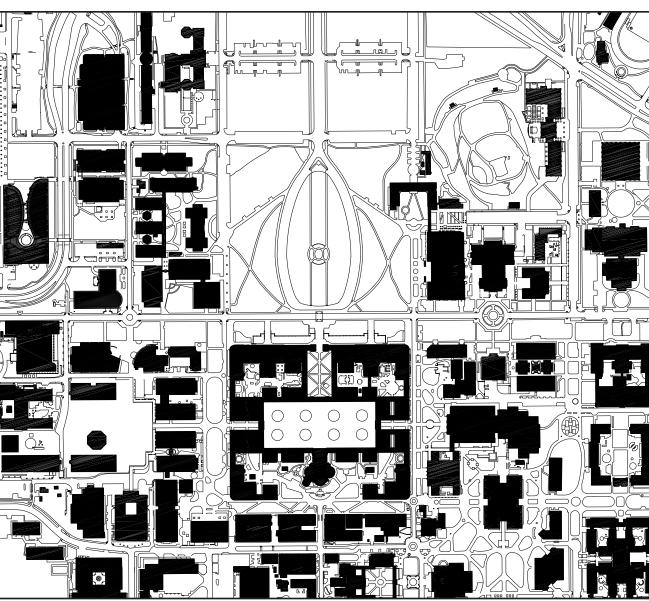
UNIVERSITY OF CALIFORNIA SAN DIEGO

La Jolla, California *(Founded 1960)* Undergraduate — *23,140* Graduate — *5,970* Total Student Population — *29,110* Faculty — *2,320* Staff — *13,860* Total Campus Population — *45,290* On-Campus Housing: Undergrad — *8,010* Graduate/Married — *2,490* Faculty — *170* Buildings — *13,522,840 gsf* Land — *1,152 acres* Parking — *14,650 spaces* ACUPCC Signed — *2007*



ARIZONA STATE UNIVERSITY

Tempe, Arizona (Founded 1885) Undergraduate – 45,267 Graduate – 10,285 Total Student Population – 55,552 Faculty – 2,174 Staff – 5,226 Total Campus Population – 62,952 On-Campus Housing: Undergrad – 10,374 Graduate/Married – 0 Faculty – 0 Buildings – 15,930,771 gsf Land – 633 acres Parking – 18,118 spaces ACUPCC Signed – 2007



STANFORD UNIVERSITY

()

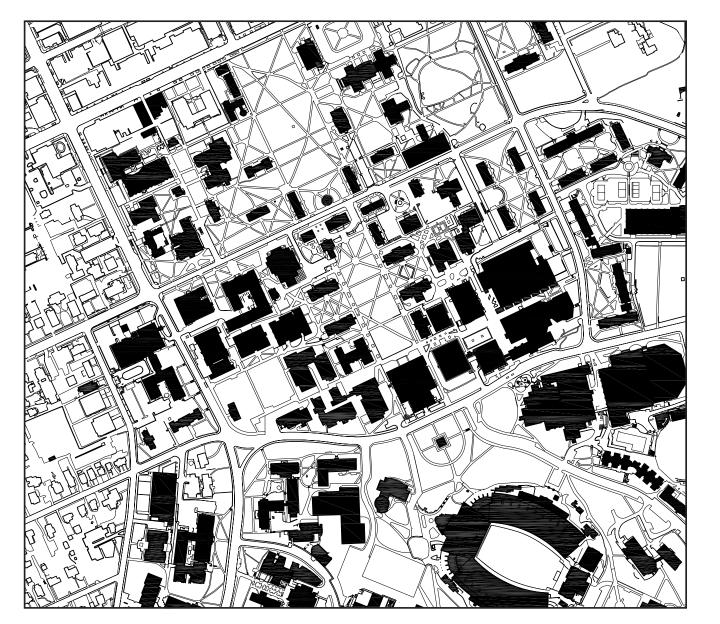
 \bigcirc

Stanford, California (Founded 1885)
Undergraduate - 6,602 Graduate - 11,896 Total Student Population - 18,498
Faculty - 1,910 Staff - 9,800 Total Campus Population - 30,208
On-Campus Housing: Undergrad - 6,214 Graduate/Married - 4,650 Faculty - 1,628
Buildings - 13,100,000 gsf Land - 8,180 acres Parking - 19,000 spaces
Has chosen not to sign the ACUPCC

 $(\)$

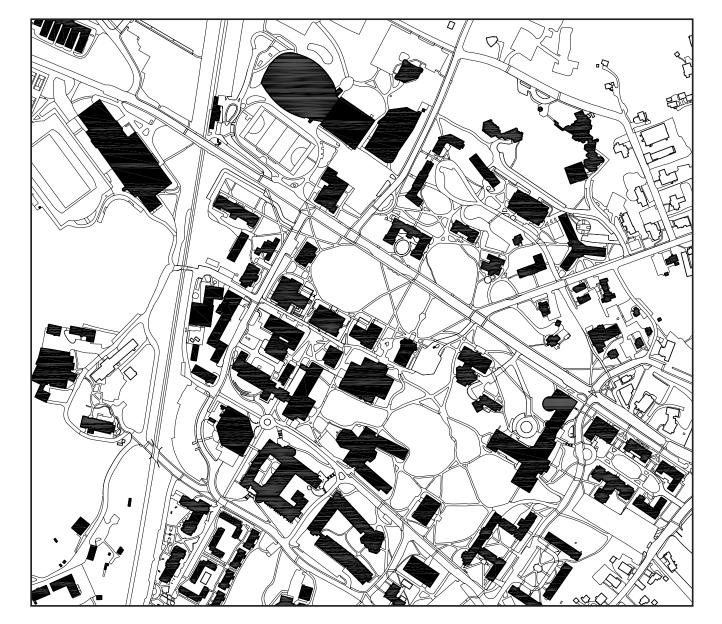
 \bigcirc

(|)



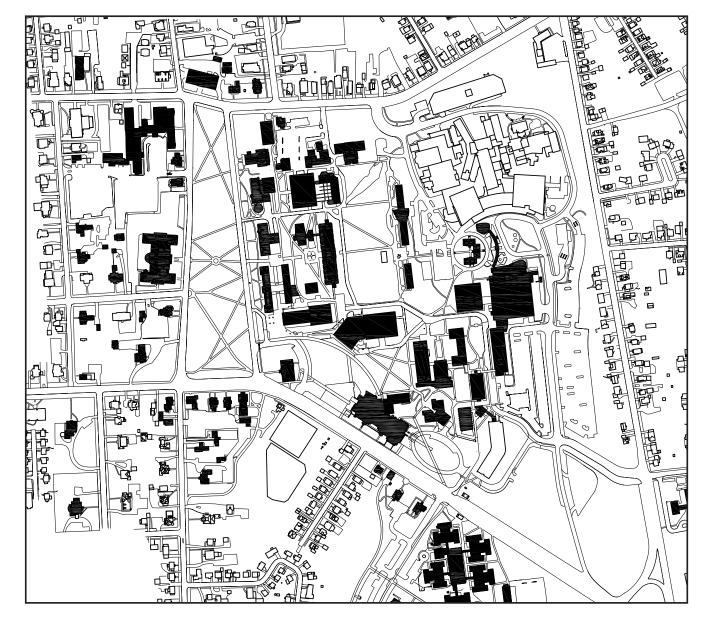
UNIVERSITY OF NORTH CAROLINA

Chapel Hill, North Carolina (*Founded 1789*) Undergraduate — *17,981* Graduate — *8,386* Total Student Population — *28,916* Faculty — *3,508* Staff — *12,204* Total Campus Population — *44,628* On-Campus Housing: Undergrad — *8,403* Graduate/Married — *550* Faculty — *0* Buildings — *18,700,000 gsf* Land — *775 acres* Parking — *21,742 spaces* ACUPCC Signed — *2007*



UNIVERSITY OF NEW HAMPSHIRE

Durham, New Hampshire (*Founded 1866*) Undergraduate — *12,591* Graduate — *2,720* Total Student Population — *15,311* Faculty — *976* Staff — *2,948* Total Campus Population — *19,235* On-Campus Housing: Undergrad — *6,800* Graduate/Married — *255* Faculty — *20* Buildings — *5,600,000 gsf* Land — *1,100 acres* Parking — *6,680 spaces* ACUPCC Signed — *2007*



UNIVERSITY OF VERMONT

Burlington, Vermont *(Founded 1791)* Undergraduate – *10,073* Graduate – *1,974* Total Student Population – *12,047* Faculty – *1,359* Staff – *2,418* Total Campus Population – *15,824* On-Campus Housing: Undergrad – *5,379* Graduate/Married – *125* Faculty – *105* Buildings – *5,400,804 gsf* Land – *956.4 acres* Parking – *5,074 spaces* ACUPCC Signed – *2007*