

( )

## RANDOLPH MACON COLLEGE

Ashland, Virginia *(Founded 1830)* Undergraduate – 1,141 Graduate – 0 Total Student Population – 1,146 Faculty – 97 Staff – 6 Total Campus Population – 1,249 On-Campus Housing: Undergrad – 1,000 Graduate/Married – 0 Faculty – 0 Buildings – 684,000 gsf Land – 116 acres Parking – 1,281 spaces

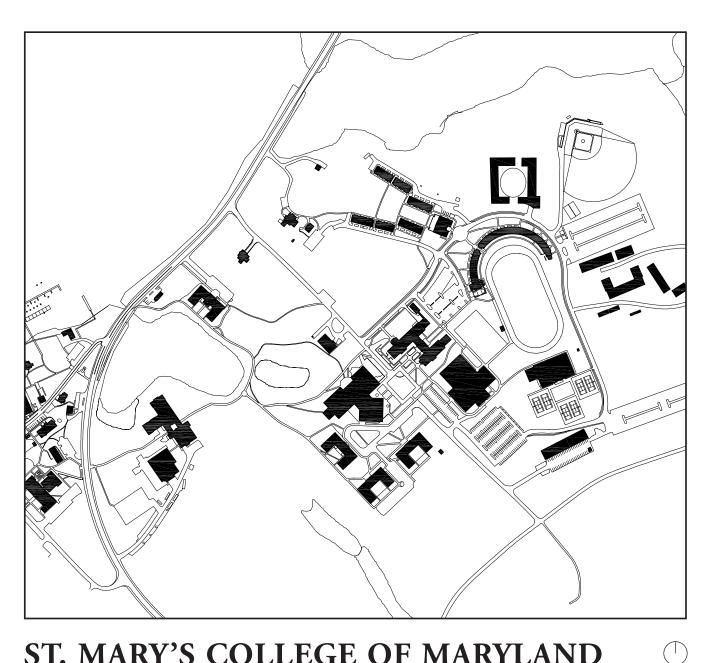


# 2007 COMPARING CAMPUSES

Anyone who has visited any of the great college and university campuses has a visceral understanding of the scale and proportion that makes open space memorable. While we are able to recall individual elements of a campus, it is difficult to mentally compare the proportions or scale of an entire campus without graphic tools. We have assembled this collection as a tool for other college and university planners in the belief that shared memories and understanding of existing great spaces will lead to the creation of even better spaces in which to live and learn in the future. Our 2007 poster adds eleven more examples to our collection of college and university campus plans. This year's poster represents a cross section of large and small; public and private; and urban, suburban, and rural institutions. Visit our website at *www.asg-architects.com* to compare our collection of one hundred and seventy-five campuses side-by-side.



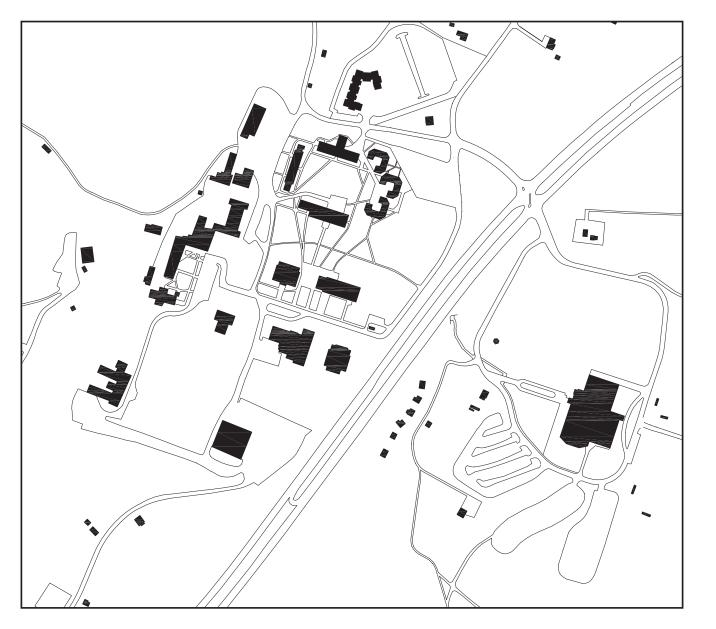
Baltimore, Maryland Phone: 410.347.8500 E-mail: jwheeler@asg-architects.com

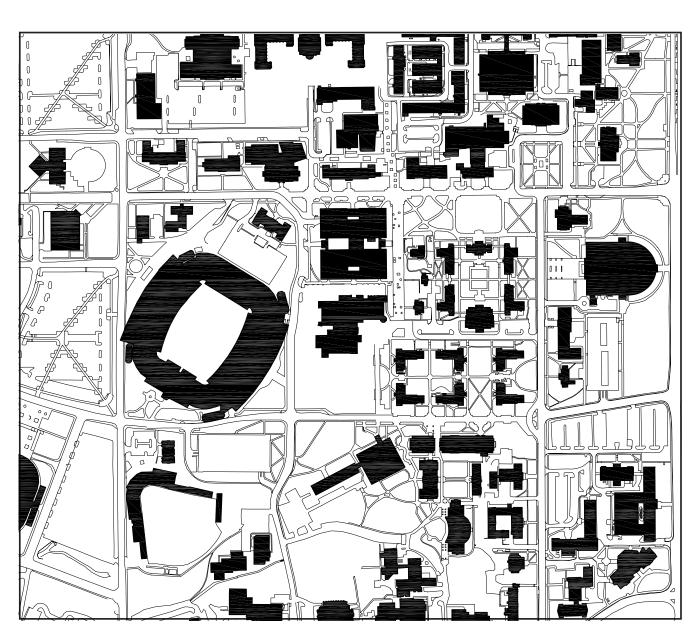


#### **ST. MARY'S COLLEGE OF MARYLAND** St. Mary's City, Maryland *(Founded 1840)* Undergraduate – 1,948 Graduate – 9 Total Student Population – 1,957 Faculty – 210 Staff – 307 Total Campus Population – 2,474 On-Campus Housing: Undergrad – 1,488 Graduate/Married – 0 Faculty – 0

Buildings - 826,529 gsf Land - 319 acres Parking - 1,292 spaces







# UNIVERSITY OF BRITISH COLUMBIA

Undergraduate – *35,860* Graduate – *8,301* Total Student Population – *44,161* Faculty – *4,214* Staff – *7,813* Total Campus Population – *56,188* On-Campus Housing: Undergrad – *6,712* Graduate/Married – *1,023* Faculty – *507* Buildings – *12,000,000 gsf* Land – *994 acres* Parking – *10,683 spaces* 

## MOUNT SAINT MARY'S UNIVERSITY

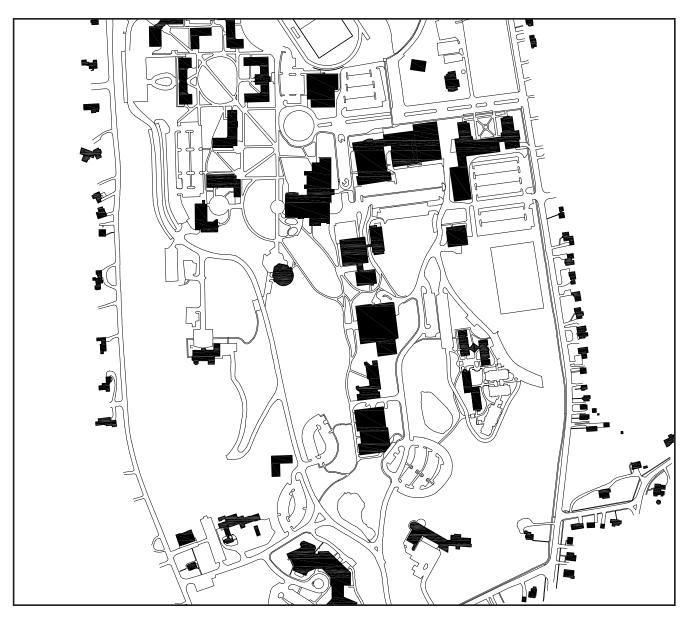
Emmitsburg, Maryland *(Founded 1808)* Undergraduate – *1,695* Graduate – *491* Total Student Population – *2,186* Faculty – *194* Staff – *307* Total Campus Population –*2,687* On-Campus Housing: Undergrad – *1,231* Graduate/Married – *10* Faculty – *8* Buildings – *926,000 gsf* Land – *1400 acres* Parking – *2,284 spaces* 

## AUBURN UNIVERSITY

 $\bigcirc$ 

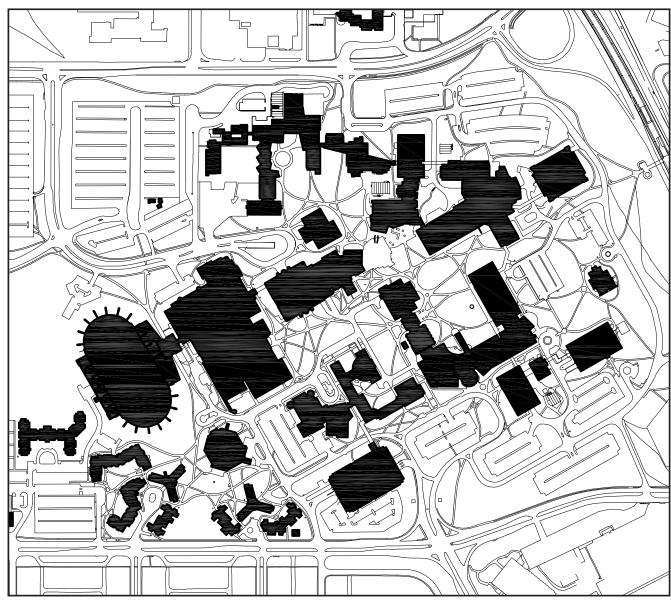
( )

Auburn, Alabama *(Founded 1856)* Undergraduate – *19,367* Graduate – *4,180* Total Student Population – *23,547* Faculty – *1,139* Staff – *4,445* Total Campus Population – *29,131* On-Campus Housing: Undergrad – *2,782* Graduate/Married – *0* Faculty – *0* Buildings – *8,600,000 gsf* Land – *1,843 acres* Parking – *11,000 spaces* 



## FAIRFIELD UNIVERSITY

Fairfield, Connecticut (*Founded 1942*) Undergraduate – *3,374* Graduate – *1,083* Total Student Population – *4,457* 



#### UNIVERSITY OF CALGARY Calgary, Alberta (Founded 1966)

 $(\Box)$ 

 $\bigcirc$ 

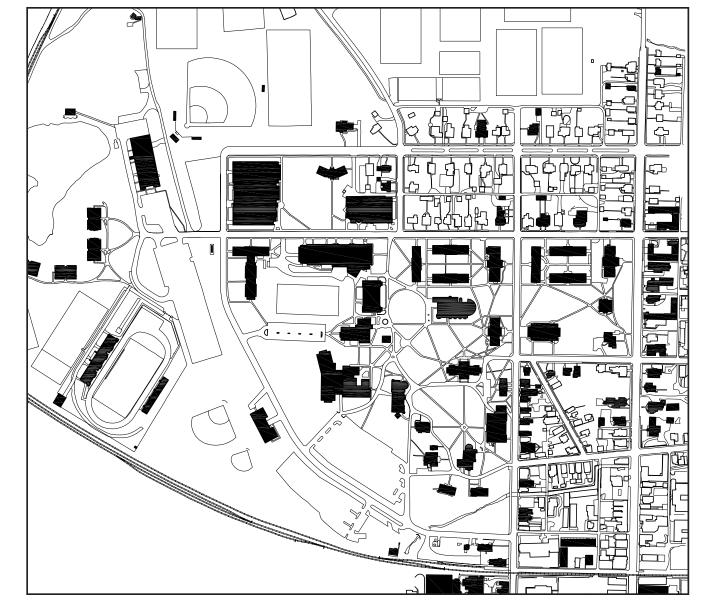
Undergraduate -33,243 Graduate -8,616 Total Student Population -41,589



## FREIE UNIVERSITAET BERLIN

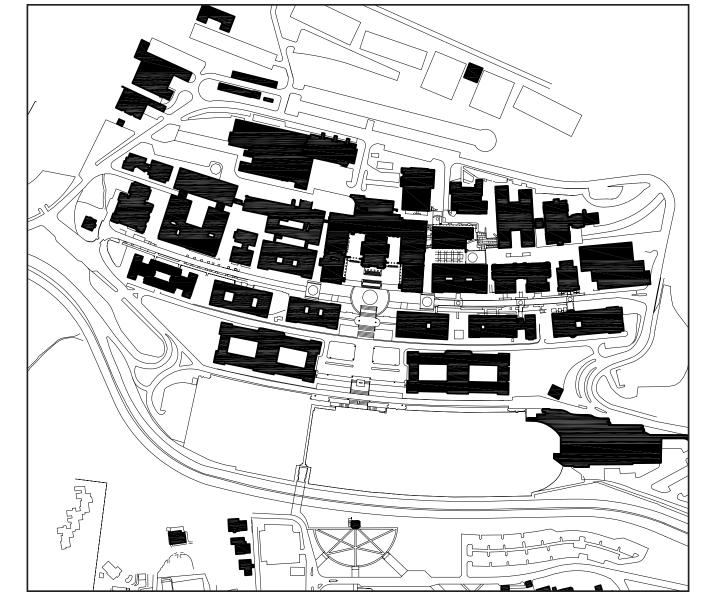
Berlin, Germany (Founded 1948)
Undergraduate - NA Graduate - NA Total Student Population - 34,000
Faculty - 680 Staff - 3,900 Total Campus Population - 38,580
On-Campus Housing: 0 Undergrad - 0 Graduate/Married - 0 Faculty - 0
Buildings - 3,229,173 gsf Land - NA Parking - 0

Faculty – 230 Staff – 570 Total Campus Population – 5,257 On-Campus Housing: Undergrad – 2,665 Graduate/Married – 0 Faculty – 0 Buildings – 1,700,000 gsf Land – 204 acres Parking – 3,323 spaces Faculty – *2,209* Staff – *2,800* Total Campus Population – *46,598* On-Campus Housing: Undergrad – *1,328* Graduate/Married – *458* Faculty – *0* Buildings – *8,634,667 gsf* Land – *711 acres* Parking – *8,900 spaces* 



## **GETTYSBURG COLLEGE**

Gettysburg, Pennsylvania *(Founded 1832)* Undergraduate – *2,505* Graduate – *0* Total Student Population – *2,505* Faculty – *227* Staff – *562* Total Campus Population – *3,294* On-Campus Housing: Undergrad – *2,213* Graduate/Married – *0* Faculty – *8* Buildings – *1,604,107 gsf* Land – *225 acres* Parking – *1,600 spaces* 



## UNIVERSITY OF CAPE TOWN

Cape Town, South Africa *(Founded 1829)* Undergraduate – *15,413* Graduate – *6,149* Total Student Population – *21,562* Faculty – *2,432* Staff – *3,879* Total Campus Population – *27,873* On-Campus Housing: Undergrad – *4,596* Graduate/Married – *1,031* Faculty – *96* Buildings – *NA gsf* Land – *270 acres* Parking – *3,786 spaces* 

### $( \begin{tabular}{c} \begin{tabular}{c} \end{tabular}$

## MASSEY UNIVERSITY, ALBANY

Albany, New Zealand *(Founded 1993)* Undergraduate – *4,898* Graduate – *1,714* Total Student Population – *6,612* Faculty – *280* Staff – *205* Total Campus Population – *7,096* On-Campus Housing: Undergrad – *288* Graduate/Married – *0* Faculty – *0* Buildings – *545,166 gsf* Land – *172 acres* Parking – *2,043 spaces*