

WESLEYAN UNIVERSITY

Middletown, Connecticut *(Founded 1831)* Undergraduate – 2,700 Graduate – 985 Total Student Population – 3,685 Faculty – 348 Staff – 600 Total Campus Population – 4,633 On-Campus Housing: Undergrad – 2,550 Graduate/Married – 196 Faculty – 289 Buildings – 2,700,000 gsf Land – 290 acres Parking – 1,100 spaces

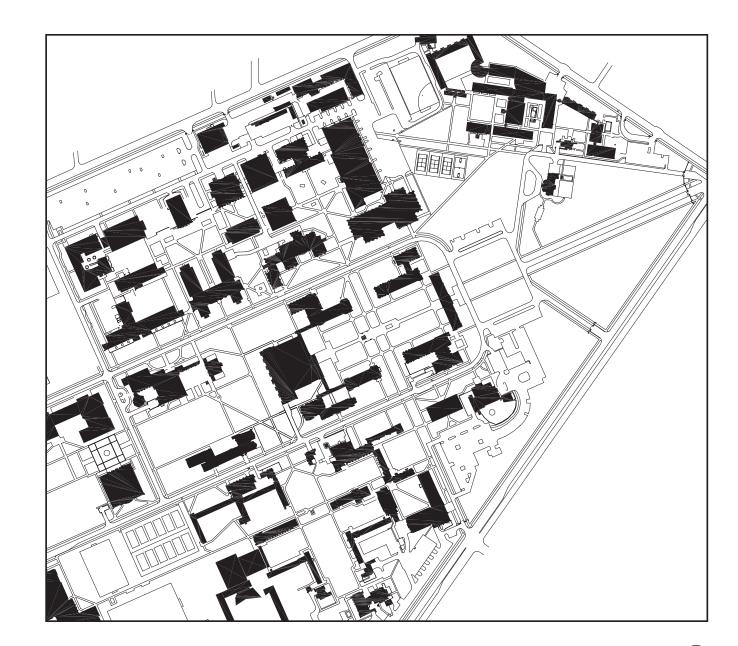


2003 COMPARING CAMPUSES

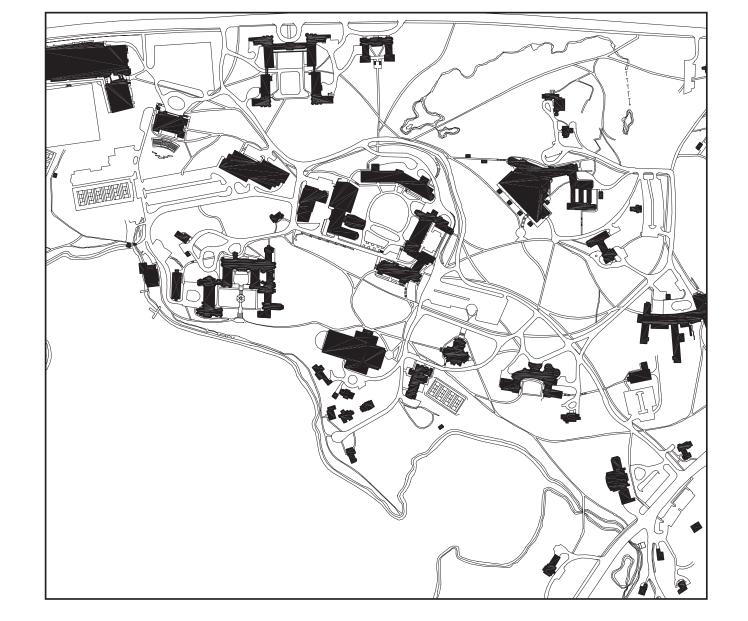
Anyone who has visited any of the great college and university campuses has a visceral understanding of the scale and proportion that makes open space memorable. While we are able to recall individual elements of a campus, it is difficult to mentally compare the proportions or scale of an entire campus without graphic tools. We have assembled this collection as a tool for other college and university planners in the belief that shared memories and understanding of existing great spaces will lead to the creation of even better spaces in which to live and learn in the future. Our 2003 poster adds twenty-two more examples to our collection of college and university campus plans. This year's poster represents a cross section of large and small; public and private; and urban, suburban, and rural institutions. Visit our website at *www.asg-architects.com* to compare our collection of one hundred and thirty-one campuses side-by-side.

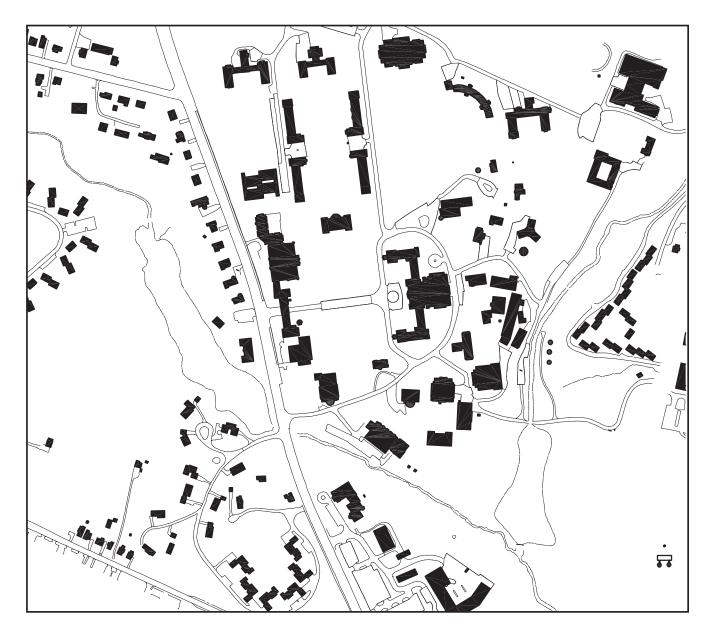


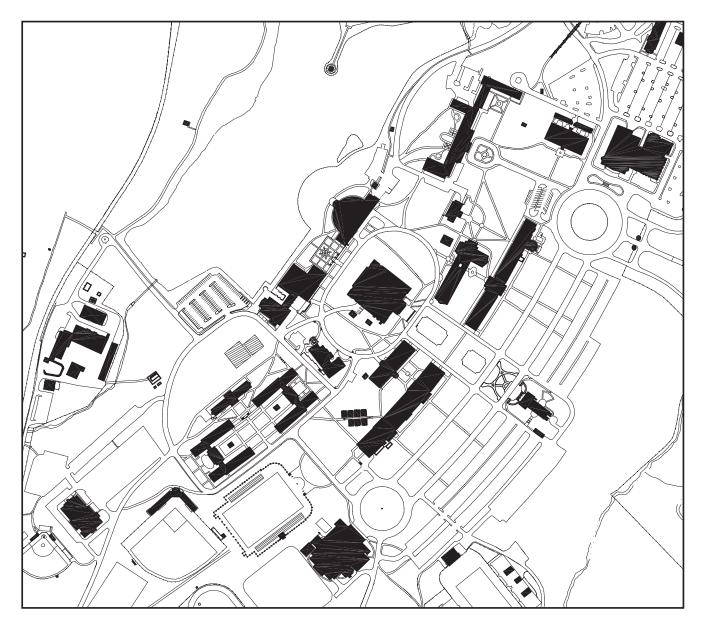
Baltimore, Maryland Phone: 410.347.8500 E-mail: jwheeler@asg-architects.com



RICE UNIVERSITY Houston, Texas (Founded 1891) Undergraduate – 2,740 Graduate – 1,862 Total Student Population – 4,785 Faculty – 914 Staff – 2,596 Total Campus Population – 8,295 On-Campus Housing: Undergrad – 2,069 Graduate/Married – 222 Faculty – 0 Buildings – 3,699,422 gsf Land – 285 acres Parking – 7,521 spaces







WELLESLEY COLLEGE

Wellesley, Massachusetts (*Founded 1870*) Undergraduate – *2,300* Graduate – *0* Total Student Population – *2,300* Faculty – *235* Staff – *879* Total Campus Population – *3,414* On-Campus Housing: Undergrad – *2,178* Graduate/Married – *0* Faculty – *104* Buildings – *2,424,399 gsf* Land – *500 acres* Parking – *1,052 spaces*

VASSAR COLLEGE

 (\Box)

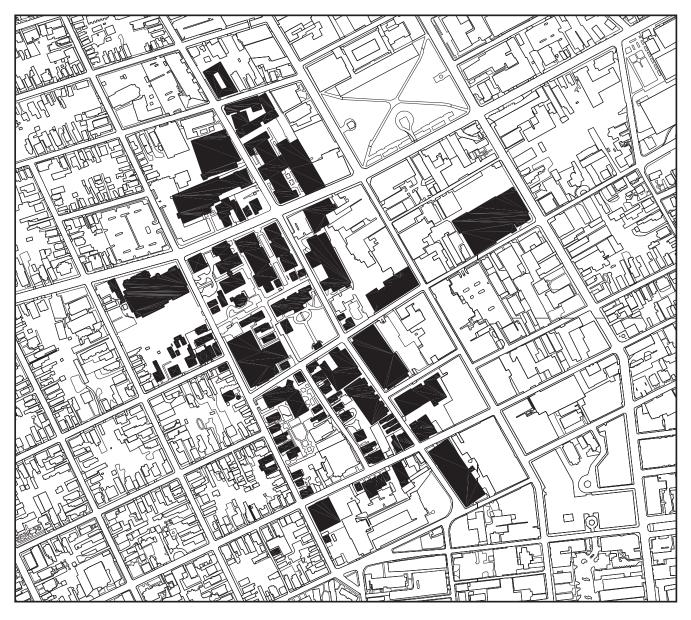
Poughkeepsie, New York (Founded 1861)
Undergraduate - 2,250 Graduate - 0 Total Student Population - 2,250
Faculty - 267 Staff - 735 Total Campus Population - 3,252
On-Campus Housing: Undergrad - 2,250 Graduate/Married - 0 Faculty - 13
Buildings - 2,471,000 gsf Land - 1,000 acres Parking - 1,475 spaces

FURMAN UNIVERSITY

 \bigcirc

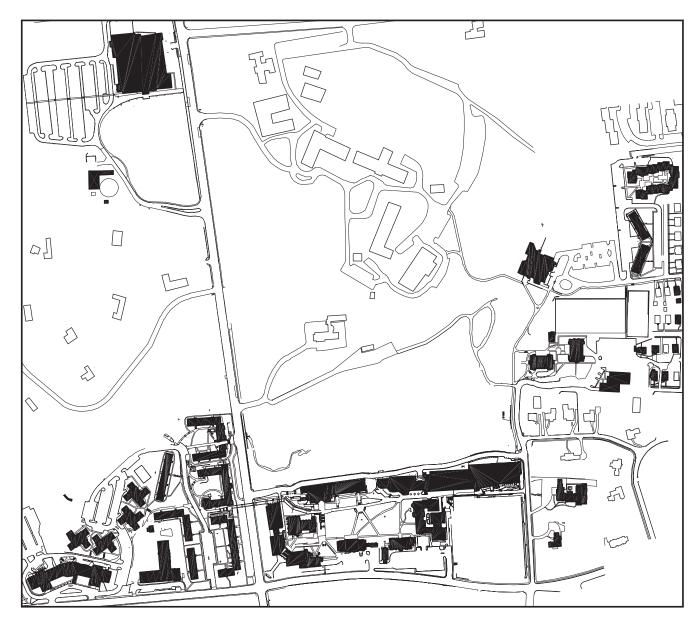
 \bigcirc

Greenville, South Carolina *(Founded 1826)* Undergraduate – *2,623* Graduate – *473* Total Student Population – *3,096* Faculty – *255* Staff – *495* Total Campus Population – *3,846* On-Campus Housing: Undergrad – *2,440* Graduate/Married – *0* Faculty – *0* Buildings – *1,854,216 gsf* Land – *750 acres* Parking – *4,850 spaces*



COLLEGE OF CHARLESTON

Charleston, South Carolina *(Founded 1770)* Undergraduate – *9,934* Graduate – *1,683* Total Student Population – *11,617* Faculty – *600* Staff – *500* Total Campus Population – *12,717* On-Campus Housing: Undergrad – *1,927* Graduate/Married – *0* Faculty – *0* Buildings – *635,813 gsf* Land – *52 acres* Parking – *3,058 spaces*

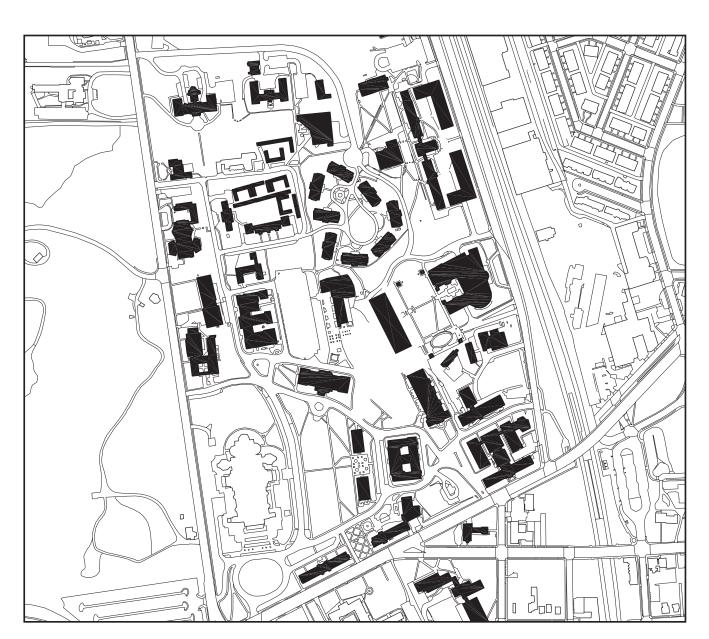


LOYOLA COLLEGE Baltimore, Maryland *(Founded 1852)*

(1)

(|)

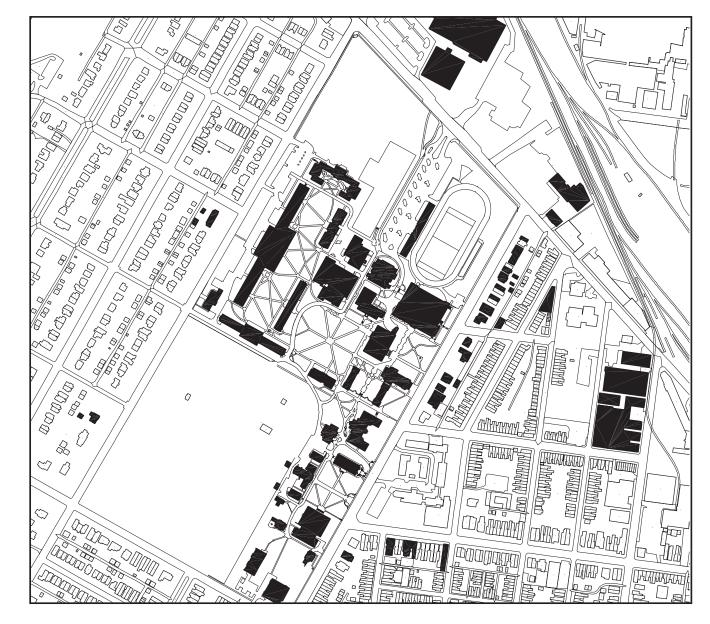
Baltimore, Maryland *(Founded 1852)* Undergraduate – *3,441* Graduate – *1,306* Total Student Population – *4,747* Faculty – *272* Staff – *661* Total Campus Population – *5,727* On-Campus Housing: Undergrad – *2,775* Graduate/Married – *0* Faculty – *4* Buildings – *1,800,000 gsf* Land – *83 acres* Parking – *1,806 spaces*



THE CATHOLIC UNIVERSITY OF AMERICA Washington, DC (Founded 1887)

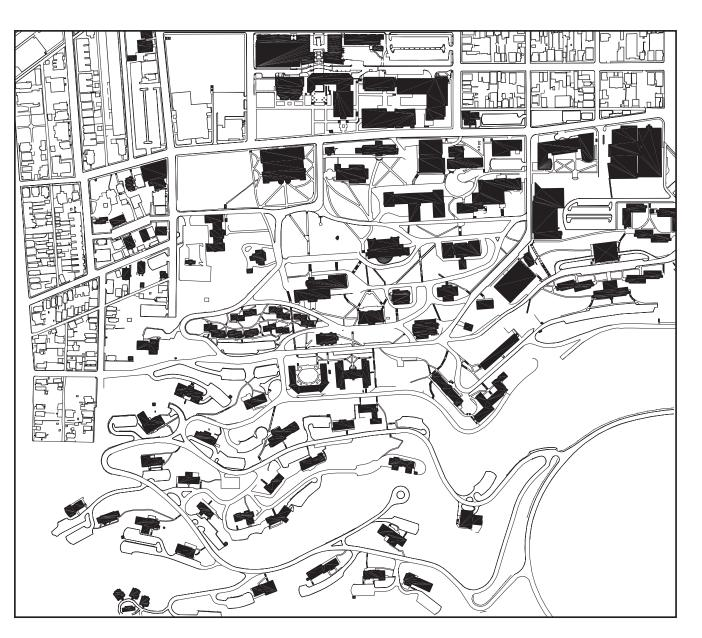
\bigcirc

Undergraduate – 2,587 Graduate – 2,923 Total Student Population – 5,510 Faculty – 641 Staff – 834 Total Campus Population – 6,985 On-Campus Housing: Undergrad – 1,878 Graduate/Married – 150 Faculty – 4 Buildings – 2,163,521 gsf Land – 144 acres Parking – 1,942 spaces



FRANKLIN & MARSHALL COLLEGE

Lancaster, Pennsylvania *(Founded 1887)* Undergraduate – *1,851* Graduate – *0* Total Student Population – *1,851* Faculty – *171* Staff – *388* Total Campus Population – *2,410* On-Campus Housing: Undergrad – *1,280* Graduate/Married – *0* Faculty – *0* Buildings – *1,350,000 gsf* Land – *170 acres* Parking – *975 spaces*

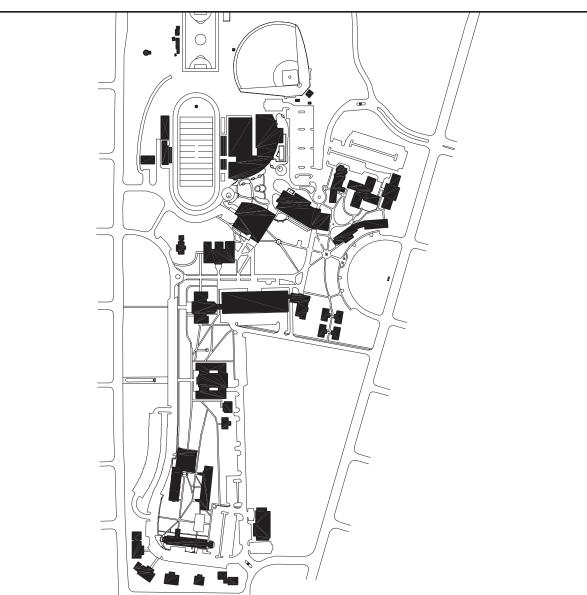


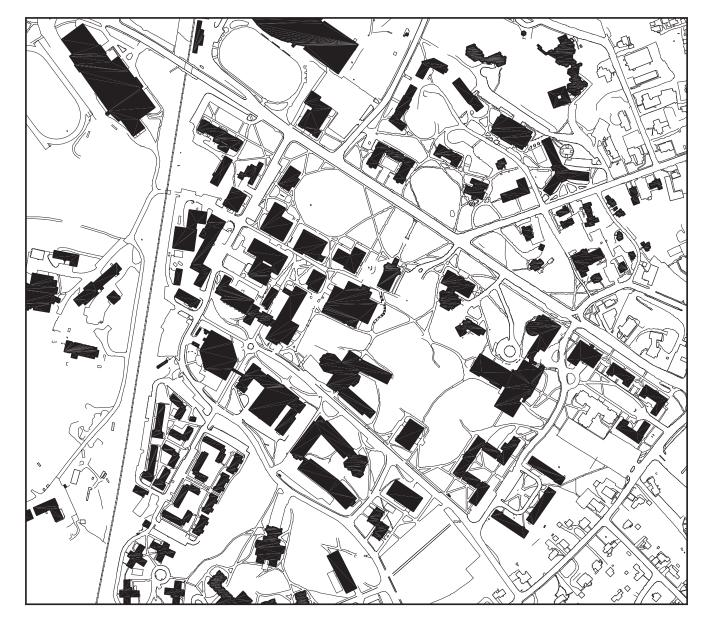
LEHIGH UNIVERSITY

Bethlehem, Pennsylvania *(Founded 1865)* Undergraduate – *4,639* Graduate – *883* Total Student Population – *5,522* Faculty – *406* Staff – *1,053* Total Campus Population – *6,981* On-Campus Housing: Undergrad – *2,244* Graduate/Married – *56* Faculty – *0* Buildings – *2,010,778 gsf* Land – *360 acres* Parking – *975 spaces* \bigcirc

MILLSAPS COLLEGE

Jackson, Mississippi *(Founded 1890)* Undergraduate — *1,191* Graduate — *123* Total Student Population — *1,314* Faculty — *89* Staff — *97* Total Campus Population — *1,500* On-Campus Housing: Undergrad — *895* Graduate/Married — *0* Faculty — *0* Buildings — *830,000 gsf* Land — *100 acres* Parking — *1,200 spaces*





UNIVERSITY OF NEW HAMPSHIRE Durham, New Hampshire *(Founded 1866)*

Undergraduate – 10,867 Graduate – 2,159 Total Student Population – 13,026 Faculty – 875 Staff – 2,252 Total Campus Population – 16,153 On-Campus Housing: Undergrad – 5,593 Graduate/Married – 334 Faculty – 0 Buildings – 5,480,217 gsf Land – 396 acres Parking – 6,672 spaces

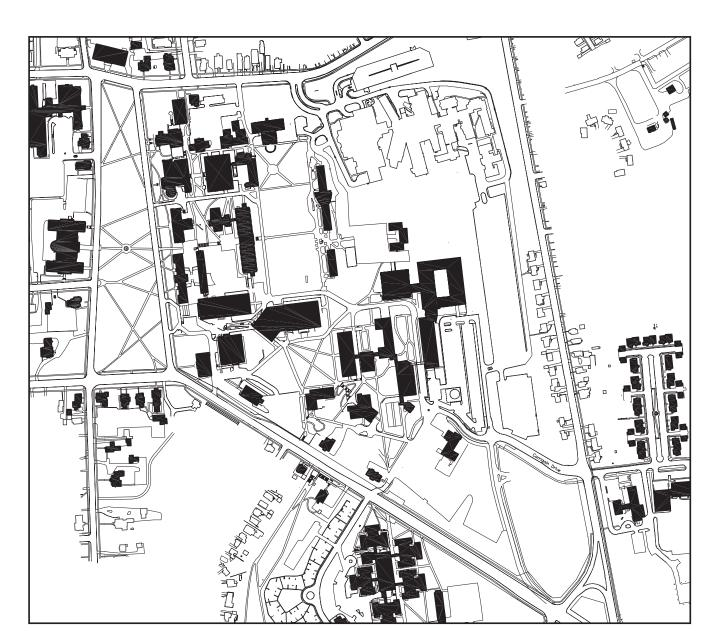


2003 COMPARING CAMPUSES

Anyone who has visited any of the great college and university campuses has a visceral understanding of the scale and proportion that makes open space memorable. While we are able to recall individual elements of a campus, it is difficult to mentally compare the proportions or scale of an entire campus without graphic tools. We have assembled this collection as a tool for other college and university planners in the belief that shared memories and understanding of existing great spaces will lead to the creation of even better spaces in which to live and learn in the future. Our 2003 poster adds twenty-two more examples to our collection of college and university campus plans. This year's poster represents a cross section of large and small; public and private; and urban, suburban, and rural institutions. Visit our website at *www.asg-architects.com* to compare our collection of one hundred and thirty-one campuses side-by-side.

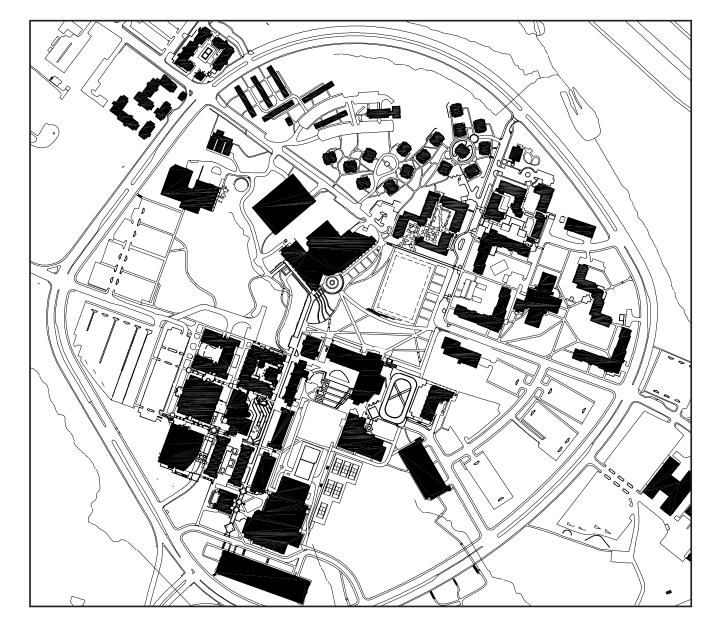


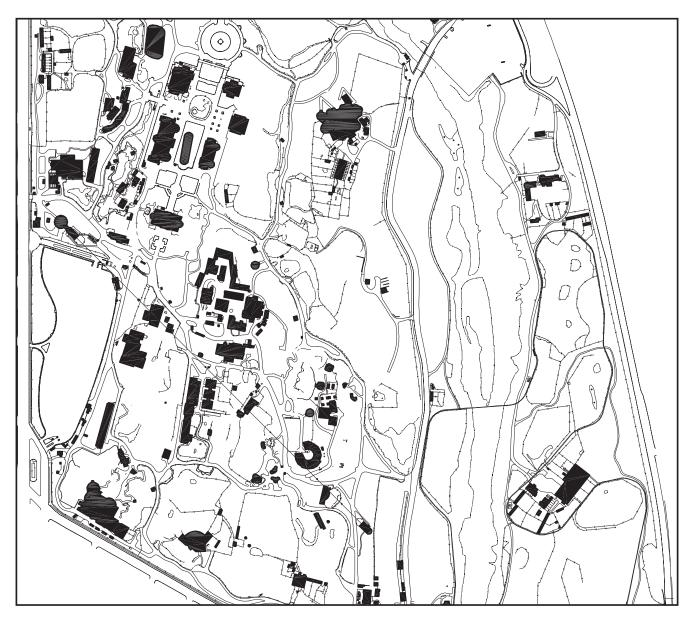
Baltimore, Maryland Phone: 410.347.8500 E-mail: jwheeler@asg-architects.com

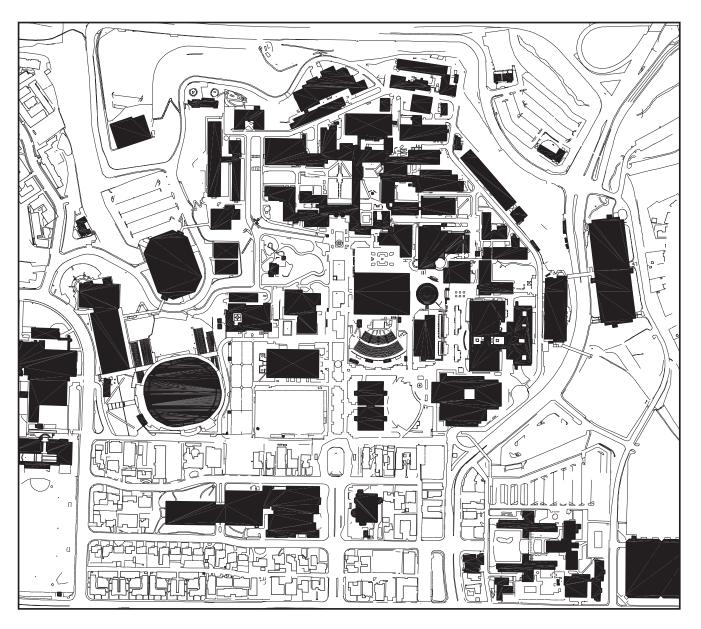


UNIVERSITY OF VERMONT

Burlington, Vermont *(Founded 1791)* Undergraduate – *7,601* Graduate – *1,522* Total Student Population – *10,314* Faculty – *974* Staff – *1,963* Total Campus Population – *13,251* On-Campus Housing: Undergrad – *4,059* Graduate/Married – *194* Faculty – *84* Buildings – *4,700,000 gsf* Land – *950 acres* Parking – *4,756 spaces*







UNIVERSITY OF MARYLAND, BALTIMORE COUNTY

Baltimore, Maryland (Founded 1961) Undergraduate – 9,549 Graduate – 2,162 Total Student Population – 11,711 Faculty – 786 Staff – 1,221 Total Campus Population – 13,718 On-Campus Housing: Undergrad – 3,700 Graduate/Married – 0 Faculty – 0 Buildings – 3,029,636 gsf Land – 544 acres Parking – 6,823 spaces **BRONX ZOO**

 \bigcirc

 \bigcirc

 \bigcirc

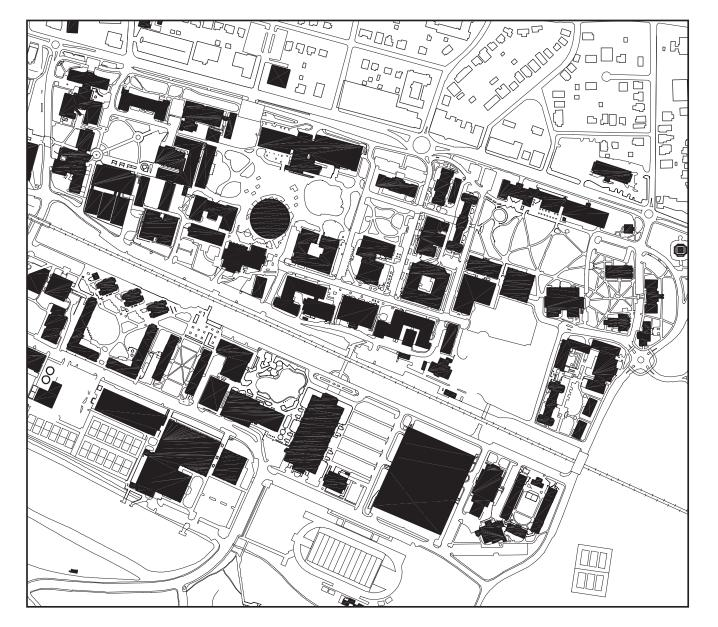
Bronx, New York *(Founded 1899)* People: Visitors: *2,000,000+ annually* Staff – *400* Animals: Mammals – *1,822* Birds – *1,341* Reptiles/Amphibians – *1,291* Invertebrates – *2,025* Children's Zoo – *604* Total Animal Population – *7,083* Land – *265 acres* Parking – *2,093 spaces*

SAN DIEGO STATE UNIVERSITY

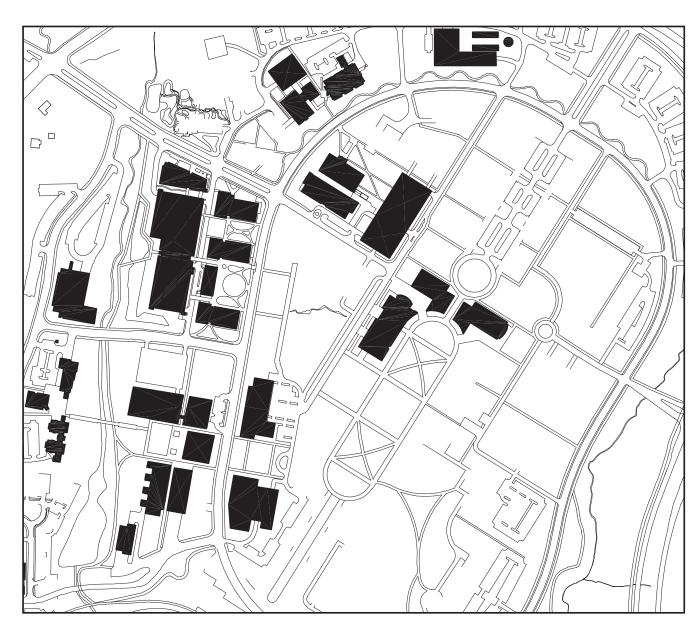
 \bigcirc

 \bigcirc

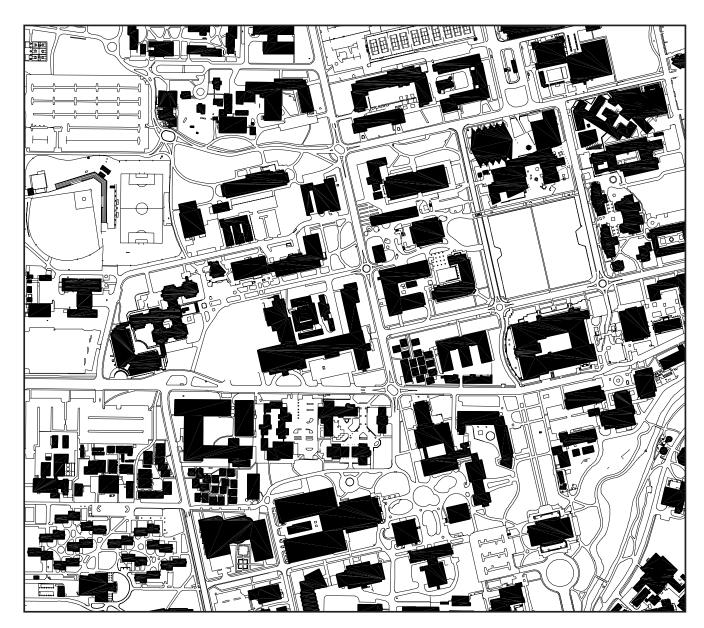
San Diego, California *(Founded 1897)* Undergraduate – *25,368* Graduate – *5,987* Total Student Population – *31,355* Faculty – *2,302* Staff – *1,793* Total Campus Population – *35,630* On-Campus Housing: Undergrad – *3,600* Graduate/Married – *0* Faculty – *7* Buildings – *6,600,000 gsf* Land – *300 acres* Parking – *14,550 spaces*



NORTH CAROLINA STATE UNIVERSITYRaleigh, North Carolina (Founded 1887)Undergraduate - 22,780 Graduate - 6,857 Total Student Population - 29,637Faculty - 1,671 Staff - 4,927 Total Campus Population - 36,235On-Campus Housing: Undergrad - 7,116 Graduate/Married - 295 Faculty - 0Buildings - 8,755,413 gsf Land - 1,142 acres Parking - 15,269 spaces

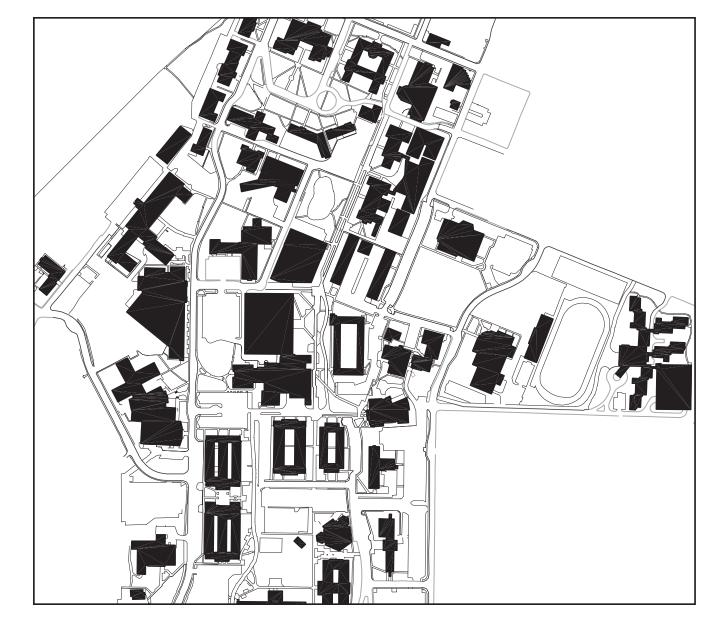


CENTENNIAL CAMPUS NORTH CAROLINA STATE UNIVERSITY Raleigh, North Carolina *(Founded 1987)* Buildings – 1,969,900 gsf Land – 1,098 acres Parking – 3,601 spaces



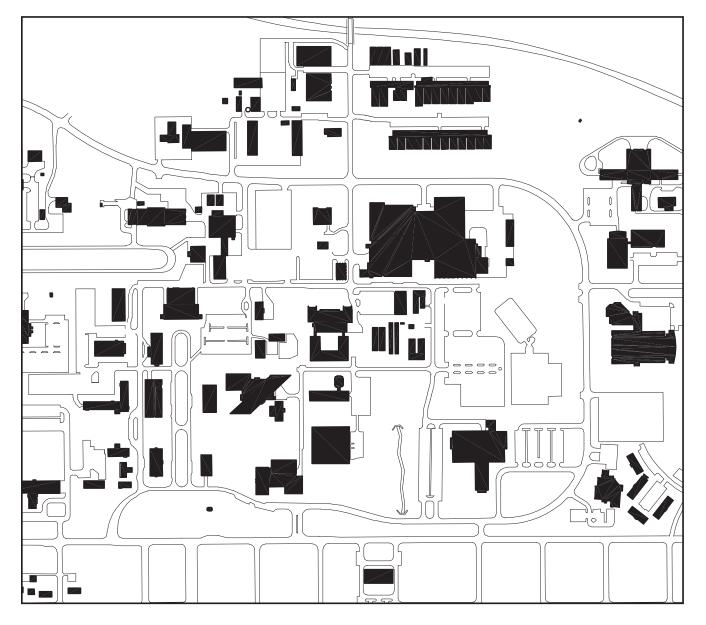
UNIVERSITY OF CALIFORNIA, DAVIS

Faculty – 1,661 Staff – 13,921 Total Campus Population – 44,669 On-Campus Housing: Undergrad – 4,235 Graduate/Married – 476 Faculty – 0 Buildings – 12,280,480 gsf Land – 5,200 acres Parking – 11,752 spaces



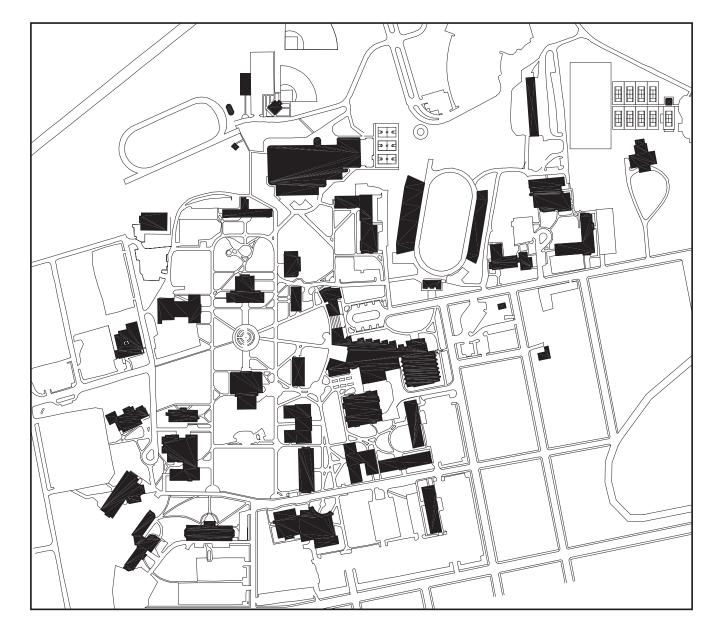
NORTHERN ARIZONA UNIVERSITY

Flagstaff, Arizona *(Founded 1899)* Undergraduate – *13,577* Graduate – *6,330* Total Student Population – *19,907* Faculty – *698* Staff – *1,605* Total Campus Population – *22,209* On-Campus Housing: Undergrad – *5,417* Graduate/Married – *513* Faculty – *0* Buildings – *3,765,841 gsf* Land – *738 acres* Parking – *9,138 spaces*



UNIVERSITY OF NEBRASKA, LINCOLN

Undergraduate – *9,399* Graduate – *4,792* Total Student Population – *14,191* Faculty – *1,513* Staff – *3,553* Total Campus Population – *19,257* On-Campus Housing: Undergrad – *4,656* Graduate/Married – *90* Faculty – *0* Buildings – *8,903,434 gsf* Land – *609 acres* Parking – *15,114 spaces*



TENNESSEE STATE UNIVERSITY

Nashville, Tennessee *(Founded 1912)* Undergraduate – *7,239* Graduate – *1,642* Total Student Population – *8,881* Faculty – *569* Staff – *833* Total Campus Population – *10,283* On-Campus Housing: Undergrad – *3,088* Graduate/Married – *22* Faculty – *0* Buildings – *2,585,339 gsf* Land – *755 acres* Parking – *4,772 spaces*