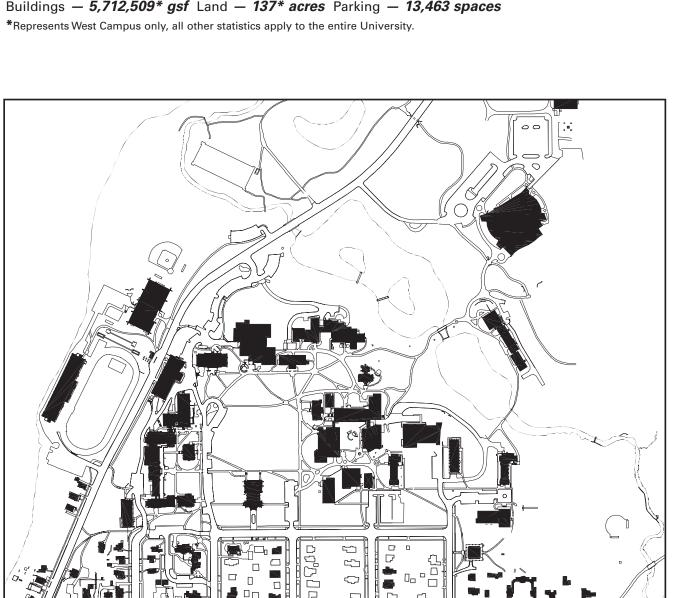


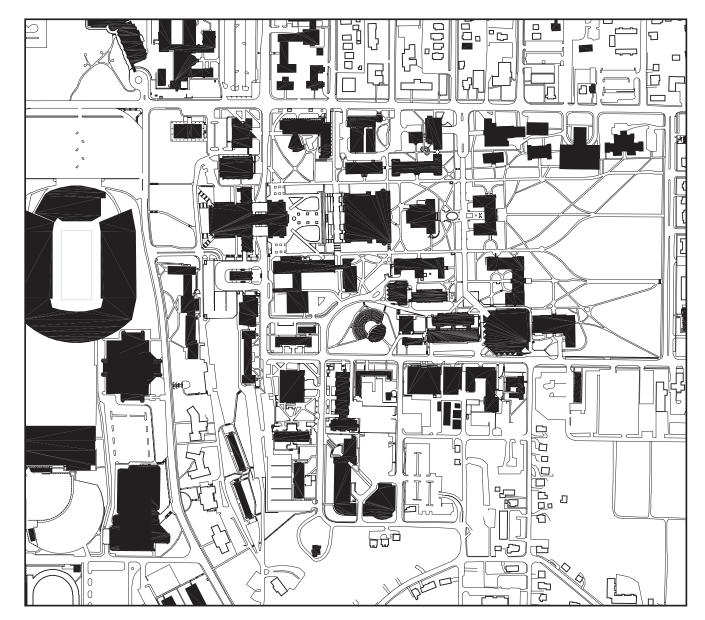
#### **UNIVERSITY OF CINCINNATI - WEST**

Cincinnati, Ohio *(Founded 1819)*Undergraduate — *25,892* Graduate — *6,277* Total Student Population — *33,180*Faculty — *1,984* Staff — *13,463* Total Campus Population — *48,627*On-Campus Housing: Undergrad — *2,656* Graduate/Married — *118* Faculty — *13*Buildings — *5,712,509\* gsf* Land — *137\* acres* Parking — *13,463 spaces* 



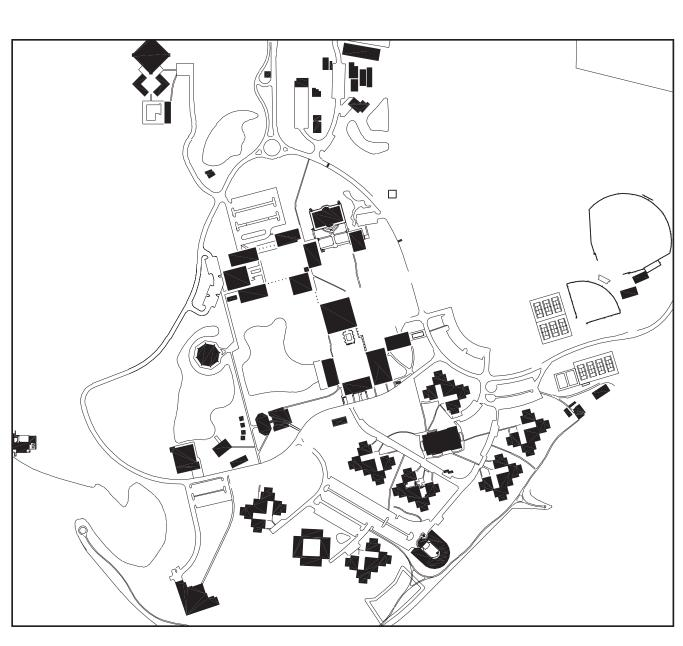
#### **CARLETON COLLEGE**

Northfield, Minnesota *(Founded 1866)*Undergraduate — 1,902 Graduate — 0 Total Student Population — 1,902
Faculty — 184 Staff — 685 Total Campus Population — 2,771
On-Campus Housing: Undergrad — 1,622 Graduate/Married — 0 Faculty — 22
Buildings — 1,629,000 gsf Land — 955 acres Parking — 775 spaces



# **UNIVERSITY OF ARKANSAS**

Fayetteville, Arkansas *(Founded 1871)*Undergraduate — *12,850* Graduate — *2,945* Total Student Population — *15,795*Faculty — *866* Staff — *2,634* Total Campus Population — *19,295*On-Campus Housing: Undergrad — *3,000* Graduate/Married — *160* Faculty — *1*Buildings — *6,000,000 gsf* Land — *345 acres* Parking — *9,340 spaces* 



# **ECKERD COLLEGE**

St. Petersburg, Florida *(Founded 1958)*Undergraduate — 1,477 Graduate — 0 Total Student Population — 1,477
Faculty — 100 Staff — 243 Total Campus Population — 1,820
On-Campus Housing: Undergrad — 1,209 Graduate/Married — 0 Faculty — 0
Buildings — 750,000 gsf Land — 267 acres Parking — 1,565 spaces

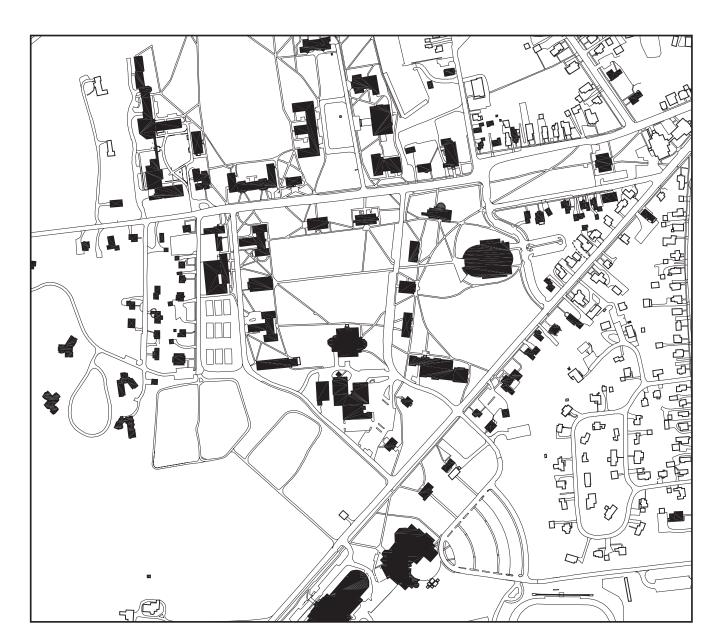


# 2002

# COMPARING CAMPUSES

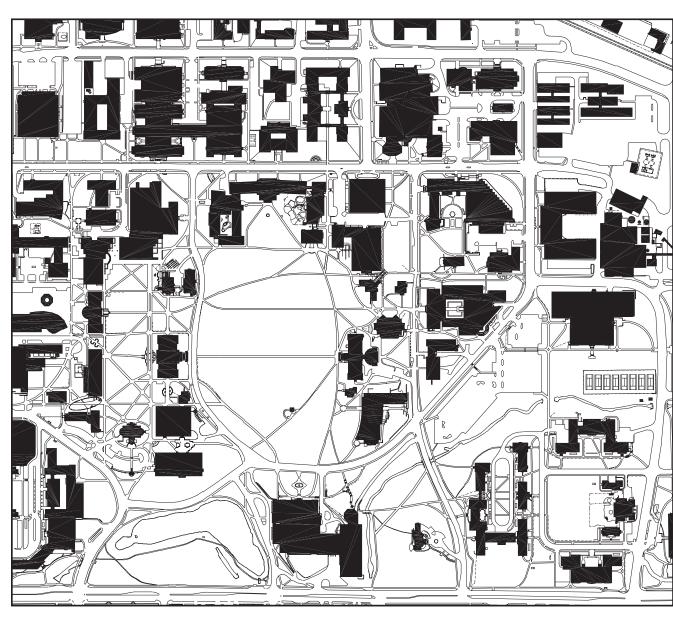
Anyone who has visited any of the great college and university campuses has a visceral understanding of the scale and proportion that makes open space memorable. While we are able to recall individual elements of a campus, it is difficult to mentally compare the proportions or scale of an entire campus without graphic tools. We have assembled this collection as a tool for other college and university planners in the belief that shared memories and understanding of existing great spaces will lead to the creation of even better spaces in which to live and learn in the future. Our 2002 poster adds twenty-two more examples to our collection of college and university campus plans. This year's poster represents a cross section of large and small; public and private; and urban, suburban, and rural institutions. Visit our website at www.asg-architects.com to compare our collection of one hundred and nine campuses side-by-side.





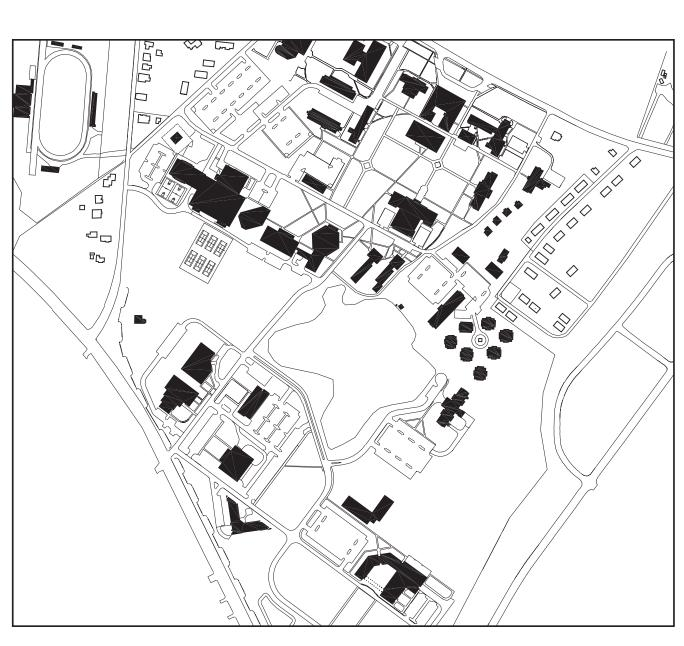
#### MIDDLEBURY COLLEGE

Middlebury, Vermont *(Founded 1800)*Undergraduate -2,307 Graduate -0 Total Student Population -2,307Faculty -229 Staff -927 Total Campus Population -3,463On-Campus Housing: Undergrad -400 Graduate/Married -0 Faculty -0Buildings -2,008,060 gsf Land -350 acres Parking -1,966 spaces



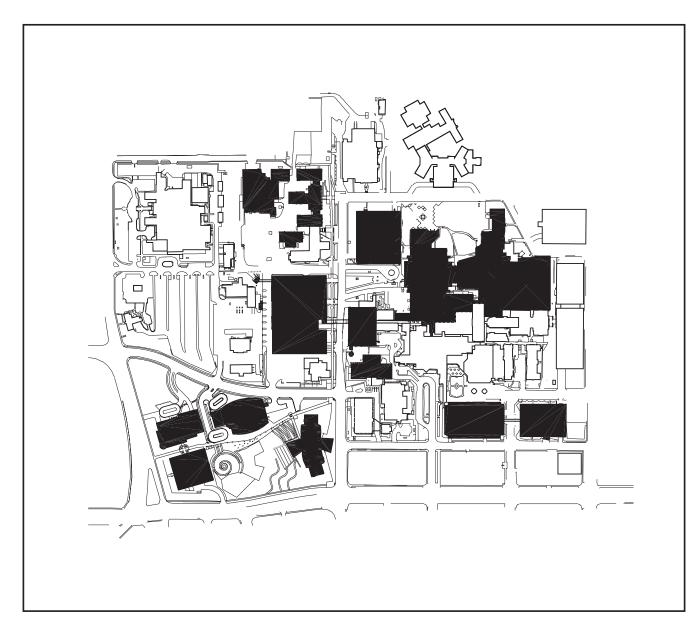
# **IOWA STATE UNIVERSITY**

Ames, Iowa *(Founded 1858)*Undergraduate -23,060 Graduate -4,763 Total Student Population -27,823Faculty -1,757 Staff -4,400 Total Campus Population -33,980On-Campus Housing: Undergrad -8,952 Graduate/Married -760 Faculty -0 Buildings -12,000,000 gsf Land -1,788 acres Parking -17,025 spaces



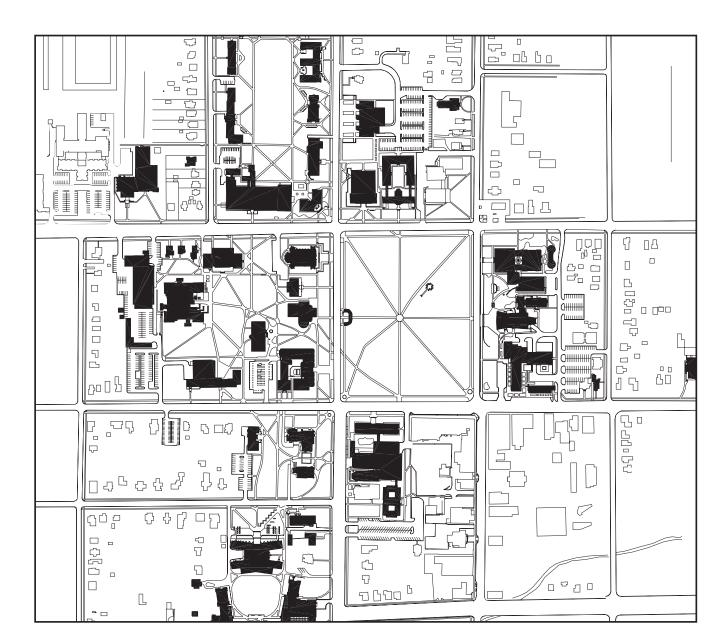
# ELIZABETH CITY STATE UNIVERSITY

Elizabeth City, North Carolina *(Founded 1891)*Undergraduate -2,100 Graduate -24 Total Student Population -2,124Faculty -114 Staff -309 Total Campus Population -2,547On-Campus Housing: Undergrad -1,021 Graduate/Married -0 Faculty -4Buildings -910,000 gsf Land -154 acres Parking -1,110 spaces



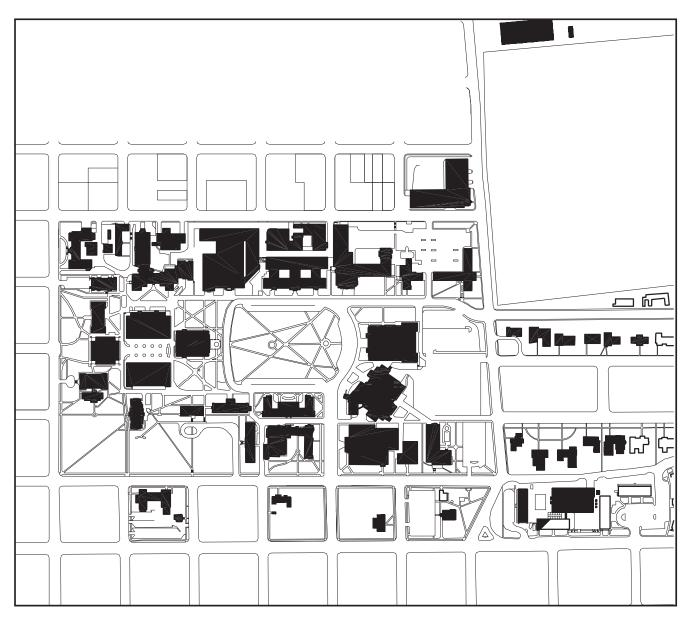
# UNIVERSITY OF CINCINNATI - EAST

Cincinnati, Ohio *(Founded 1819)*Undergraduate — *25,892* Graduate — *6,277* Total Student Population — *33,180*Faculty — *1,984* Staff — *13,463* Total Campus Population — *48,627*On-Campus Housing: Undergrad — *2,656* Graduate/Married — *118* Faculty — *13*Buildings — *2,297,108\* gsf* Land — *57\* acres* Parking — *13,463 spaces*\*Represents East Campus only, all other statistics apply to the entire University.



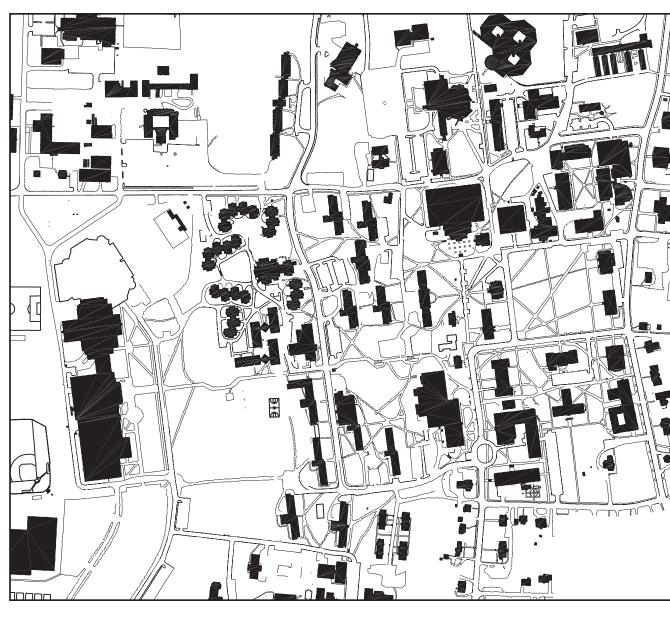
#### **OBERLIN COLLEGE**

Oberlin, Ohio *(Founded 1833)*Undergraduate — *2,858* Graduate — *23* Total Student Population — *2,881*Faculty — *245* Staff — *755* Total Campus Population — *3,881*On-Campus Housing: Undergrad — *1,997* Graduate/Married — *0* Faculty — *5*Buildings — *2,379,346 gsf* Land — *440 acres* Parking — *1,101 spaces* 



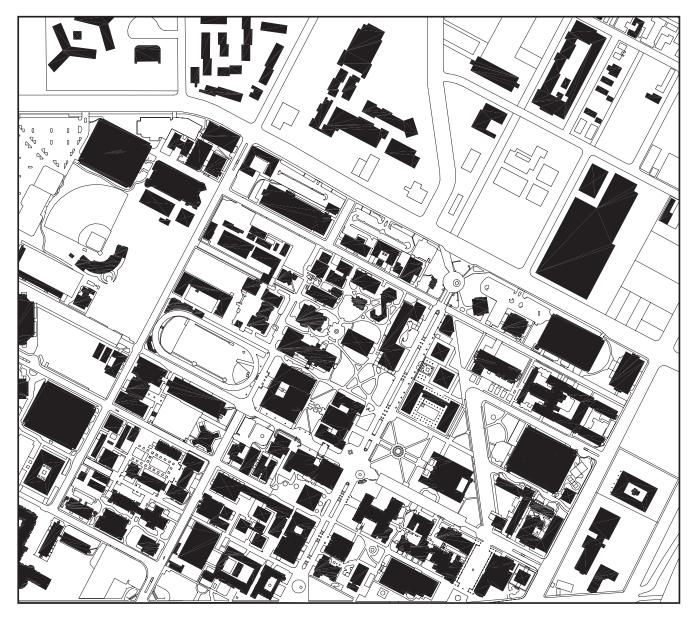
# **UNIVERSITY OF WYOMING**

Laramie, Wyoming *(Founded 1886)*Undergraduate - *8,929* Graduate - *3,473* Total Student Population - *12,402*Faculty - *644* Staff - *1,475* Total Campus Population - *14,521*On-Campus Housing: Undergrad - *2,100* Graduate/Married - *500* Faculty - *10*Buildings - *5,699,226 gsf* Land - *785 acres* Parking - *7,126 spaces* 



# UNIVERSITY OF RHODE ISLAND

Kingston, Rhode Island *(Founded 1892)*Undergraduate — *9,776* Graduate — *2,032* Total Student Population — *11,808*Faculty — *720* Staff — *1,726* Total Campus Population — *14,254*On-Campus Housing: Undergrad — *4,069* Graduate/Married — *164* Faculty — *0*Buildings — *3,000,000 gsf* Land — *3,725 acres* Parking — *6,134 spaces* 



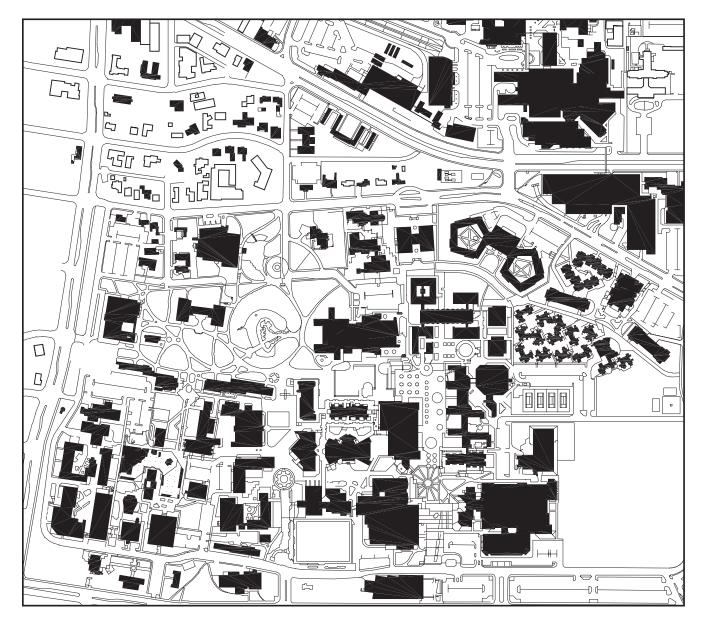
# UNIVERSITY OF SOUTHERN CALIFORNIA

Los Angeles, California (Founded 1880) Undergraduate -15,400 Graduate -12,600 Total Student Population -28,000Faculty -3,800 Staff -6,700 Total Campus Population -38,500On-Campus Housing: Undergrad -3,000 Graduate/Married -0 Faculty -0Buildings — **7,500,000** *gsf* Land — **155** *acres* Parking — **9,908** *spaces* 



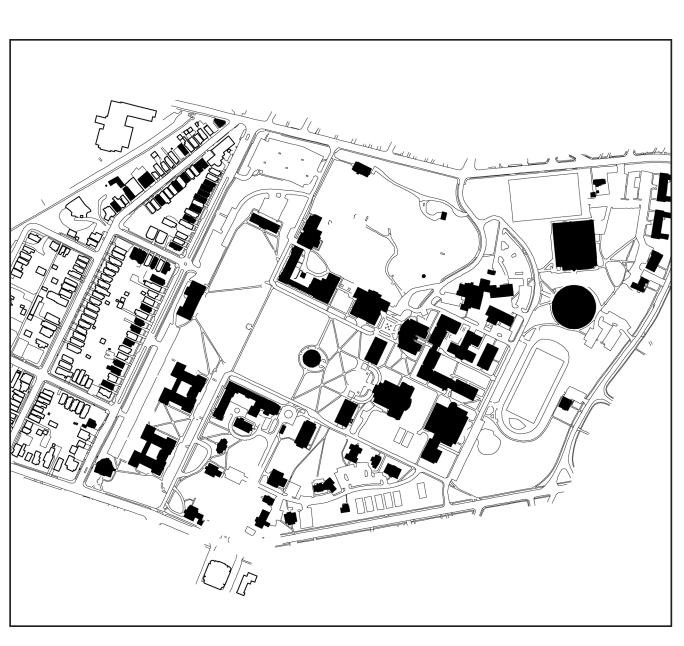
#### **NORTHWESTERN UNIVERSITY**

Evanston, Illinois (Founded 1851) Undergraduate -9,137 Graduate -6,461 Total Student Population -17,089Faculty -2,063 Staff -4,341 Total Campus Population -23,493On-Campus Housing: Undergrad -4,264 Graduate/Married -598 Faculty -0Buildings -10,500,000 gsf Land -263 acres Parking -5,037 spaces



# UNIVERSITY OF NEW MEXICO

Albuquerque, New Mexico (Founded 1889) Undergraduate -14,069 Graduate -3,805 Total Student Population -17,874Faculty -2,424 Staff -10,952 Total Campus Population -31,250On-Campus Housing: Undergrad -2,200 Graduate/Married -200 Faculty -0Buildings — **7,420,000** *gsf* Land — **830** *acres* Parking — **12,563** *spaces* 



# **UNION COLLEGE**


Schenectady, New York (Founded 1795) Undergraduate -2,000 Graduate -125 Total Student Population -2,125Faculty -375 Staff -375 Total Campus Population -2,875On-Campus Housing: Undergrad -1,716 Graduate/Married -0 Faculty -0Buildings -1,500,000 gsf Land -115 acres Parking -1,050 spaces



# 2002

# COMPARING CAMPUSES

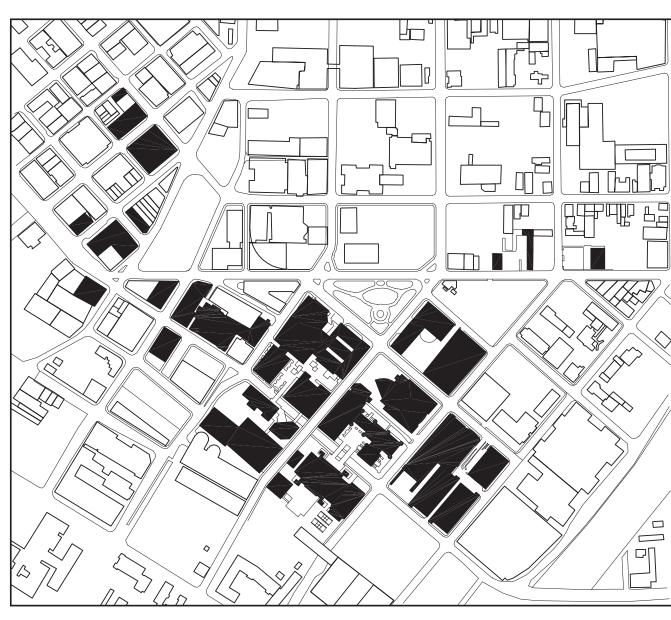
Anyone who has visited any of the great college and university campuses has a visceral understanding of the scale and proportion that makes open space memorable. While we are able to recall individual elements of a campus, it is difficult to mentally compare the proportions or scale of an entire campus without graphic tools. We have assembled this collection as a tool for other college and university planners in the belief that shared memories and understanding of existing great spaces will lead to the creation of even better spaces in which to live and learn in the future. Our 2002 poster adds twenty-two more examples to our collection of college and university campus plans. This year's poster represents a cross section of large and small; public and private; and urban, suburban, and rural institutions. Visit our website at www.asg-architects.com to compare our collection of one hundred and nine campuses side-by-side.





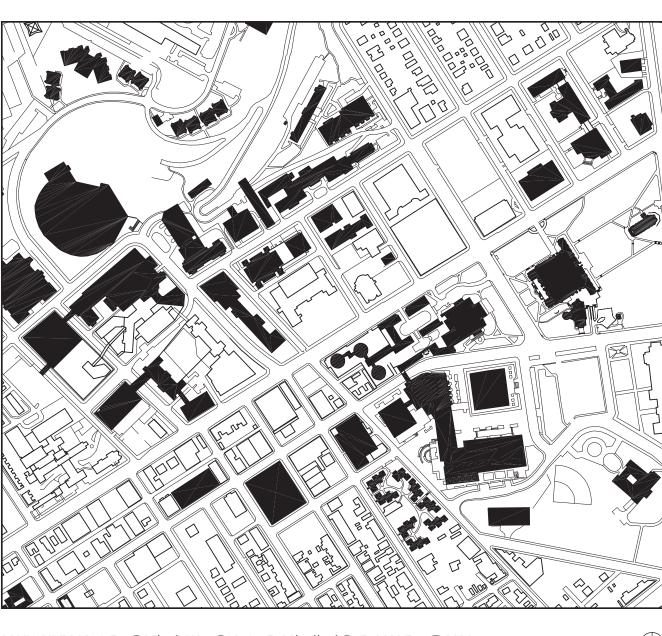
# **UNIVERSITY OF WISCONSIN - MILWAUKEE**

Milwaukee, Wisconsin (Founded 1956) Undergraduate - **19,959** Graduate - **4,264** Total Student Population - **24,223** Faculty -3,295 Staff -3,295 Total Campus Population -30,813On-Campus Housing: Undergrad -2,600 Graduate/Married -24 Faculty -0Buildings -5,452,151 gsf Land -90 acres Parking -2,200 spaces



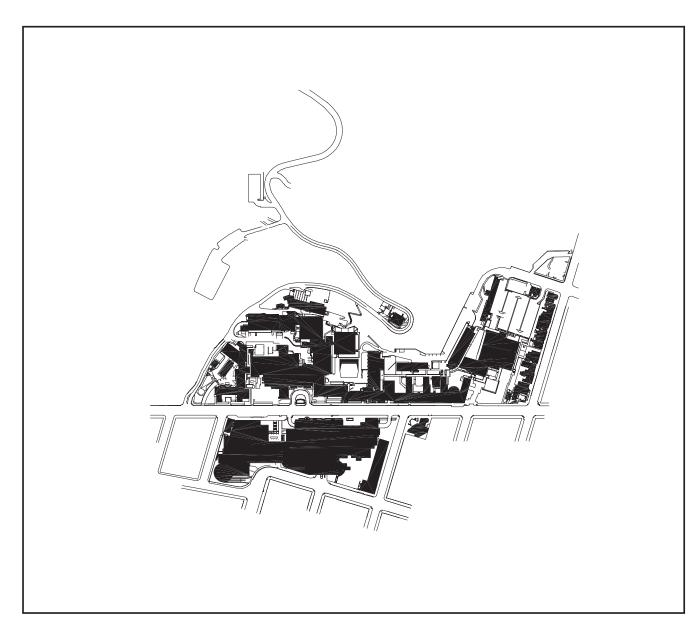
# **GEORGIA STATE UNIVERSITY**

Atlanta, Georgia (Founded 1913) Undergraduate -15,508 Graduate -5,783 Total Student Population -21,291Faculty -1,175 Staff -4,257 Total Campus Population -26,723On-Campus Housing: Undergrad -2,000 Graduate/Married -397 Faculty -0Buildings -5,605,334 gsf Land -28 acres Parking -5,489 spaces



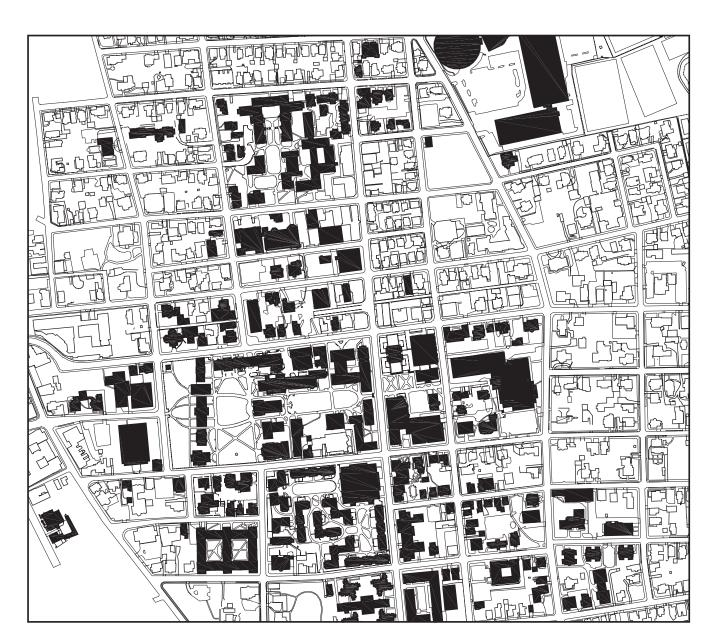
# UNIVERSITY OF PITTSBURGH

Pittsburgh, Pennsylvania (Founded 1787) Undergraduate -16,339 Graduate -7,199 Total Student Population -23,538Faculty -3,917 Staff -5,709 Total Campus Population -33,164On-Campus Housing: Undergrad -6,015 Graduate/Married -334 Faculty -0Buildings  $-11,345,592 \ gsf$  Land  $-132 \ acres$  Parking  $-4,749 \ spaces$ 



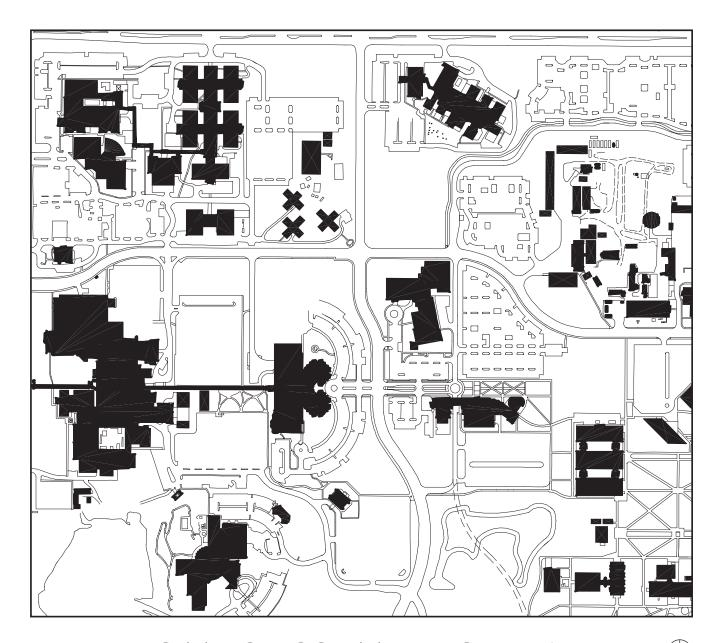
#### UNIVERSITY OF CALIFORNIA, **SAN FRANCISCO**

San Francisco, California (Founded 1873) Undergraduate -0 Graduate -3,487 Total Student Population -3,487Faculty -1,811 Staff -15,566 Total Campus Population -20,864On-Campus Housing: Undergrad -0 Graduate/Married -370 Faculty -15Buildings -3,687,616 gsf Land -107 acres Parking -2,640 spaces



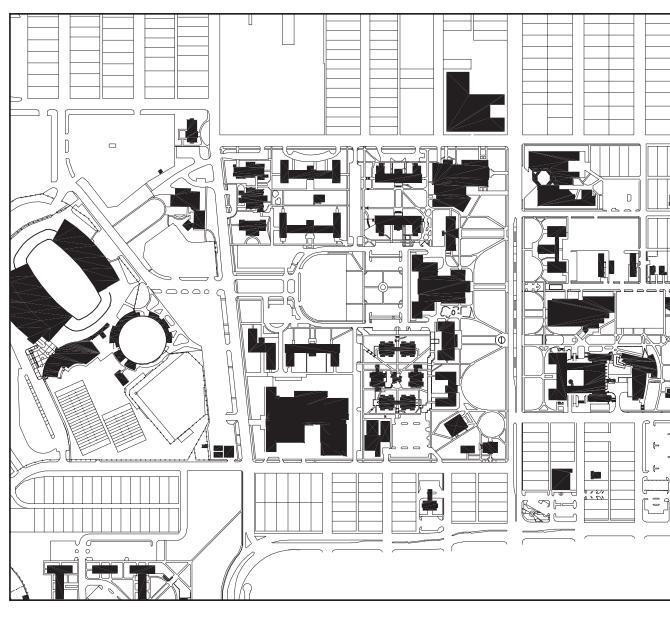
#### **BROWN UNIVERSITY**

Providence, Rhode Island (Founded 1764) Undergraduate -5,739 Graduate -1,659 Total Student Population -7,333Faculty -556 Staff -3,278 Total Campus Population -11,167On-Campus Housing: Undergrad -4,500 Graduate/Married -60 Faculty -0Buildings -6,000,000 gsf Land -143 acres Parking -2,065 spaces



# UNIVERSITY OF SOUTH FLORIDA

Tampa, Florida (Founded 1960) Undergraduate -27,381 Graduate -6,269 Total Student Population -37,535Faculty -2,358 Staff -9,249 Total Campus Population -49,142On-Campus Housing: Undergrad -3,579 Graduate/Married -91 Faculty -0Buildings — **7,770,762** *gsf* Land — **1,931** *acres* Parking — **17,000** *spaces* 



# **TEXAS CHRISTIAN UNIVERSITY**

Fort Worth, Texas (Founded 1873) Undergraduate -6,885 Graduate -1,169 Total Student Population -8,054Faculty -392 Staff -1,400 Total Campus Population -9,846On-Campus Housing: Undergrad -3,207 Graduate/Married -64 Faculty -0Buildings — *3,069,545 gsf* Land — *237 acres* Parking — *7,282 spaces*